

Welcome to E-XFL.COM

#### What is "Embedded - Microcontrollers"?

"Embedded - Microcontrollers" refer to small, integrated circuits designed to perform specific tasks within larger systems. These microcontrollers are essentially compact computers on a single chip, containing a processor core, memory, and programmable input/output peripherals. They are called "embedded" because they are embedded within electronic devices to control various functions, rather than serving as standalone computers. Microcontrollers are crucial in modern electronics, providing the intelligence and control needed for a wide range of applications.

#### Applications of "<u>Embedded -</u> <u>Microcontrollers</u>"

#### Details

E·XFl

Product Status	Active
Core Processor	-
Core Size	-
Speed	-
Connectivity	-
Peripherals	-
Number of I/O	-
Program Memory Size	-
Program Memory Type	-
EEPROM Size	-
RAM Size	-
Voltage - Supply (Vcc/Vdd)	-
Data Converters	-
Oscillator Type	-
Operating Temperature	-
Mounting Type	-
Package / Case	-
Supplier Device Package	-
Purchase URL	https://www.e-xfl.com/pro/item?MUrl=&PartUrl=mk50dx256zcll10

Email: info@E-XFL.COM


Address: Room A, 16/F, Full Win Commercial Centre, 573 Nathan Road, Mongkok, Hong Kong





## **Target Applications**

- Low-power portable medical devices
- Clinical and lab equipment
- Test/measurement equipment
- Instrumentation applications
- Monitor and telehealth applications



32-bit MCUs

# **Kinetis K50 Family**

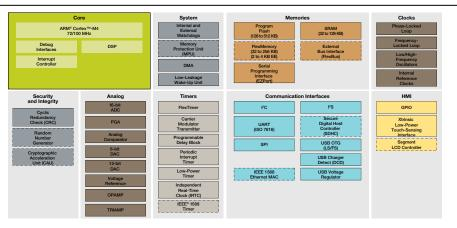
# Integrated measurement engine, Ethernet and LCD

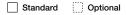
#### **Overview**

The Kinetis MCU portfolio consists of multiple pin-, peripheral and software-compatible MCU families based on the ARM<sup>®</sup> Cortex<sup>™</sup>-M4 core. Kinetis MCU families are built from innovative 90 nm thin-film storage (TFS) flash technology with unique FlexMemory (EEPROM) capability and offer industry-leading low power and mixed signal analog integration.

The K50 MCU family provides designers with an analog measurement engine consisting of integrated operational and transimpedance amplifiers as well as high-resolution ADC and DAC modules. The family also features IEEE® 1588 Ethernet and hardware encryption, Full-Speed USB 2.0 On-The-Go with device charger detect capability and a flexible low-power segment LCD controller with support for up to 320 segments. Devices start from 128 KB of flash in 64 QFN packages extending up to 512 KB in a 144 MAPBGA package.

#### Kinetis K50 Family







### **One-Stop Enablement** Offering: MCU + IDE + RTOS

Freescale Tower System hardware development environment:

- TWR-K53N512-KIT (\$179)
  - Includes TWR-SER, TWR-ELEV and TWR-K53N512 modules
- TWR-K53N512 (\$109)
  - Includes TWR-K53N512 and TWRPI-SLCD daughter card
- Integrated development environments
  - Eclipse-based CodeWarrior IDE and Processor Expert
  - IAR Embedded Workbench
  - Keil MDK
  - CodeSourcery Sourcery G++ (GNU)
- Portable medical applications demo software: EKG, pulse oximeter, blood pressure monitor, spirometer
- Math, DSP and encryption libraries
- Motor control libraries
- Complimentary bootloaders (USB, Ethernet, RF, serial)
- Complimentary Freescale embedded GUI
- Complimentary Freescale MQX<sup>™</sup> RTOS
- Cost-effective Nano<sup>™</sup> SSL/Nano<sup>™</sup> SSH for Freescale MQX RTOS
- Micrium uC/OS-III

# **K50 Family Options**

- Express Logic ThreadX
- SEGGER embOS
- FreeRTOS
- Green Hills µ-velOSity
- Mocana (security)
- Full ARM ecosystem

#### **Features**

ARM<sup>®</sup> Cortex<sup>™</sup>-M4 core with DSP Up to 100 MHz core supporting a broad range of processing bandwidth needs instruction support Peripheral and memory servicing with reduced CPU loading. Concurrent multi-master bus accesses for increased bus bandwidth Up to 16-channel DMA and crossbar switch High-resolution and high-accuracy ADC provides accurate signal acquisition Up to 2 x 16-bit ADC with PGA

- Reduces core interruption, increasing performance
- · Design flexibility and system cost reduction
- · Increases system safety by restricting access to key memory locations
- · Provides scalability needed for key digital power and motor control applications

# Benefits

ory(KB) (KB) OM/ d (KB)	МР	đr	o	net	0	o	QFP nm) LH	JFP mm) LK	QFP mm) LL	IGA m) MC	QFP nm) LQ	3GA 1m) MD		
Memory	1		Feature	Options	•				Pack	ages	1			
<ul> <li>128–512 KB flash. Up to 128 KB of SRAM</li> <li>32–256 KB FlexMemory</li> </ul>	<ul> <li>High reliability, fast access program memory with 4-level security protection</li> <li>Independent flash banks allow concurrent code execution and firmware updating</li> <li>FlexMemory provides 2–4 KB of user-segmentable byte write/erase EEPROM In addition, Flex NVM from 32–256 KB for extra program code, data or EEPROM backup</li> </ul>													
		nd	Cor	nnection	to SD. S	on of exte DIO, MMC is or addir	or CE-A	TA cards	for in-app	lication so		lisplays)		
	<ul> <li>USB On-The-Go (Full-Speed) with device charger detect</li> <li>Flexible, low-power LCD controller with support for up to 320 segments (40 x 8 or 44 x 4)</li> <li>FlexBus external bus interface and secure digital host controller</li> </ul>		LCD blink mode enables low average power while remaining in low-power mode     Segment fail detect guards against erroneous readouts and reduces LCD test costs     Frontplane/backplane reassignment provides pin-out flexibility easing PCB design     and allows LCD configuration changes via firmware with no hardware re-work     Supports multiple 3 V and 5 V LCD panel sizes with fewer segments (pins) than     competitive controllers and no external components     Unused LCD pins can be configured as other GPIO functions											
	ith	Optimized charging current/time for portable USB devices enabling longer battery life USB low-voltage regulator supplies up to 120 mA off chip at 3.3 V to power external components from 5 V input												
<ul> <li>IEEE® 1588 Ethernet M. hardware time stamping</li> <li>Hardware encryption co</li> </ul>	g	or	and • Sec	l control cure data	transfer	nronizatior and stora . Support	ge. Faste	r than sof	tware imp	lementati		vith		
<ul> <li>Up to 2 x 12-bit DAC</li> <li>Programmable delay bla</li> <li>Operational and transimpedance amplifie</li> <li>Voltage reference (VREF</li> </ul>	ers		<ul> <li>PDI mea</li> <li>OP/ con</li> </ul>	<ul> <li>OPAMPS allow signal filtering and amplification, TRIAMPS a converting current inputs into voltages that can be read by</li> </ul>							sing and	ference		

		Memory			Feature Options						Packages						
Part Number	CPU (MHz)	Flash (KB)	FlexMemory(KB)	SRAM(KB)	EEPROM/ FlexRAM (KB)	TRIAMP	Opamp	DAC	Ethernet	ΓCD	ADC	64 LQFP (10 x 10 mm) LH	80 LQFP (12 x 12 mm) LK	100 LQFP (14 × 14 mm) LL	121 BGA (8 x 8 mm) MC	144 LQFP (20 x 20 mm) LQ	144 BGA (13 x 13 mm) MD
MK50DX128Cyy7	72	128	32	32	2	1	1	1			1	1	1		1		
MK51DX128Cyy7	72	128	32	32	2	1	1	1		V	1	1	1		1		
MK50DX256Cyy7	72	256	32	64	2	1	1	1			1		1	1	1		
MK51DX256Cyy7	72	256	32	64	2	$\checkmark$	1	$\checkmark$		1	1		√	$\checkmark$	1		
MK51DN256ZCyy10	100	256	-	64		1	1	1		1	1					1	1
MK50DX256ZCyy10	100	256	256	64	4	1	1	1			1		1	1	1		
MK51DX256ZCyy10	100	256	256	64	4	1	1	1		1	1		1	1	1		
MK53DX256ZCyy10	100	256	256	128	4	1	1	1	1	1	1					1	1
MK50DN512ZCyy10	100	512	-	128		$\checkmark$	1	1			1			$\checkmark$	1	1	1
MK51DN512ZCyy10	100	512	-	128		1	1	1		1	1			1	1	1	1
MK52DN512ZCyy10	100	512	-	128		1	1	$\checkmark$	1		1					1	1
MK53DN512ZCyy10	100	512	-	128		1	1	V	1	V	1					1	1

yy = Package designator



#### For current information about Kinetis products and documentation, please visit freescale.com/Kinetis

Freescale, the Freescale logo, CodeWarrior and the Energy Efficient Solutions logo and Processor Expert are trademarks of Freescale Semiconductor, Inc., Reg. U.S. Pat. & Tm. Off. Xtrinsic is a trademark of Freescale Semiconductor, Inc. All other product or service names are the property of their respective owners. ARM is the registered trademark of ARM Limited. ARM Cortex-M4 is the trademark of ARM Limited. © 2011, 2012 Freescale Semiconductor, Inc.

KNTSK50FMLYFS REV 4