Intel - 5CEFA7U19I7N Datasheet





Welcome to <u>E-XFL.COM</u>

Understanding <u>Embedded - FPGAs (Field</u> <u>Programmable Gate Array)</u>

Embedded - FPGAs, or Field Programmable Gate Arrays, are advanced integrated circuits that offer unparalleled flexibility and performance for digital systems. Unlike traditional fixed-function logic devices, FPGAs can be programmed and reprogrammed to execute a wide array of logical operations, enabling customized functionality tailored to specific applications. This reprogrammability allows developers to iterate designs quickly and implement complex functions without the need for custom hardware.

Applications of Embedded - FPGAs

The versatility of Embedded - FPGAs makes them indispensable in numerous fields. In telecommunications.

Details	
Product Status	Active
Number of LABs/CLBs	56480
Number of Logic Elements/Cells	149500
Total RAM Bits	7880704
Number of I/O	240
Number of Gates	-
Voltage - Supply	1.07V ~ 1.13V
Mounting Type	Surface Mount
Operating Temperature	-40°C ~ 100°C (TJ)
Package / Case	484-FBGA
Supplier Device Package	484-UBGA (19x19)
Purchase URL	https://www.e-xfl.com/product-detail/intel/5cefa7u19i7n

Email: info@E-XFL.COM

Address: Room A, 16/F, Full Win Commercial Centre, 573 Nathan Road, Mongkok, Hong Kong



Cyclone V Device Overview	3
Key Advantages of Cyclone V Devices	3
Summary of Cyclone V Features	4
Cyclone V Device Variants and Packages	5
Cyclone V E	5
Cyclone V GX	7
Cyclone V GT	
Cyclone V SE12	2
Cyclone V SX14	4
Cyclone V ST1	5
I/O Vertical Migration for Cyclone V Devices18	3
Adaptive Logic Module	3
Variable-Precision DSP Block19	
Embedded Memory Blocks2	1
Types of Embedded Memory2	1
Embedded Memory Capacity in Cyclone V Devices	1
Embedded Memory Configurations22	2
Clock Networks and PLL Clock Sources22	2
FPGA General Purpose I/O2	3
PCIe Gen1 and Gen2 Hard IP 24	4
External Memory Interface 24	
Hard and Soft Memory Controllers24	
External Memory Performance2	
HPS External Memory Performance2	
Low-Power Serial Transceivers2	
Transceiver Channels2	
PMA Features	5
PCS Features22	
SoC with HPS28	
HPS Features28	
FPGA Configuration and Processor Booting	
Hardware and Software Development	
Dynamic and Partial Reconfiguration	
Dynamic Reconfiguration3	
Partial Reconfiguration	
Enhanced Configuration and Configuration via Protocol32	
Power Management	
Document Revision History for Cyclone V Device Overview	3



Cyclone V Device Overview

The Cyclone[®] V devices are designed to simultaneously accommodate the shrinking power consumption, cost, and time-to-market requirements; and the increasing bandwidth requirements for high-volume and cost-sensitive applications.

Enhanced with integrated transceivers and hard memory controllers, the Cyclone V devices are suitable for applications in the industrial, wireless and wireline, military, and automotive markets.

Related Information

Cyclone V Device Handbook: Known Issues Lists the planned updates to the Cyclone V Device Handbook chapters.

Key Advantages of Cyclone V Devices

Table 1. Key Advantages of the Cyclone V Device Family

Advantage	Supporting Feature
Lower power consumption	 Built on TSMC's 28 nm low-power (28LP) process technology and includes an abundance of hard intellectual property (IP) blocks Up to 40% lower power consumption than the previous generation device
Improved logic integration and differentiation capabilities	 8-input adaptive logic module (ALM) Up to 13.59 megabits (Mb) of embedded memory Variable-precision digital signal processing (DSP) blocks
Increased bandwidth capacity	3.125 gigabits per second (Gbps) and 6.144 Gbps transceiversHard memory controllers
Hard processor system (HPS) with integrated Arm* Cortex*-A9 MPCore* processor	 Tight integration of a dual-core Arm Cortex-A9 MPCore processor, hard IP, and an FPGA in a single Cyclone V system-on-a-chip (SoC) Supports over 128 Gbps peak bandwidth with integrated data coherency between the processor and the FPGA fabric
Lowest system cost	 Requires only two core voltages to operate Available in low-cost wirebond packaging Includes innovative features such as Configuration via Protocol (CvP) and partial reconfiguration

Intel Corporation. All rights reserved. Intel, the Intel logo, Altera, Arria, Cyclone, Enpirion, MAX, Nios, Quartus and Stratix words and logos are trademarks of Intel Corporation or its subsidiaries in the U.S. and/or other countries. Intel warrants performance of its FPGA and semiconductor products to current specifications in accordance with Intel's standard warranty, but reserves the right to make changes to any products and services at any time without notice. Intel assumes no responsibility or liability arising out of the application or use of any information, product, or service described herein except as expressly agreed to in writing by Intel. Intel customers are advised to obtain the latest version of device specifications before relying on any published information and before placing orders for products or services.





Summary of Cyclone V Features

Table 2. Summary of Features for Cyclone V Devices

Feature		Description						
Technology	TSMC's 28-nm low-p1.1 V core voltage	······································						
Packaging	 Multiple device densi different device dens 	 Multiple device densities with compatible package footprints for seamless migration between different device densities 						
High-performance FPGA fabric	Enhanced 8-input ALM w	vith four registers						
Internal memory blocks		b) memory blocks with soft error correction code (ECC) block (MLAB)—640-bit distributed LUTRAM where you can use up to 25% memory						
Embedded Hard IP blocks	Variable-precision DSP	 Native support for up to three signal processing precision levels (three 9 x 9, two 18 x 18, or one 27 x 27 multiplier) in the same variable-precision DSP block 64-bit accumulator and cascade Embedded internal coefficient memory Preadder/subtractor for improved efficiency 						
	Memory controller	DDR3, DDR2, and LPDDR2 with 16 and 32 bit ECC support						
	Embedded transceiver I/OPCI Express* (PCIe*) Gen2 and Gen1 (x1, x2, or x4) hard IP with multifunction support, endpoint, and root port							
Clock networks	, , , ,	l clock network d peripheral clock networks are not used can be powered down to reduce dynamic power						
Phase-locked loops (PLLs)	 Precision clock synth Integer mode and fra	esis, clock delay compensation, and zero delay buffering (ZDB) actional mode						
FPGA General-purpose I/Os (GPIOs)	400 MHz/800 Mbps eOn-chip termination	cond (Mbps) LVDS receiver and 840 Mbps LVDS transmitter external memory interface (OCT) p to 16 mA drive strength						
Low-power high-speed serial interface	Transmit pre-emphase	ibps integrated transceiver speed sis and receiver equalization nfiguration of individual channels						
HPS (Cyclone V SE, SX, and ST devices only)	 support for symmetr Interface peripherals On-The-GO (OTG) co flash controller, Secu network (CAN), seria interfaces 	rm Cortex-A9 MPCore processor-up to 925 MHz maximum frequency with ic and asymmetric multiprocessing —10/100/1000 Ethernet media access control (EMAC), USB 2.0 introller, quad serial peripheral interface (QSPI) flash controller, NAND re Digital/MultiMediaCard (SD/MMC) controller, UART, controller area il peripheral interface (SPI), I ² C interface, and up to 85 HPS GPIO						
		-general-purpose timers, watchdog timers, direct memory access (DMA) iguration manager, and clock and reset managers						
		continued						


⁽¹⁾ Contact Intel for availability.



Available Options

Figure 1. Sample Ordering Code and Available Options for Cyclone V E Devices

The SEU internal scrubbing feature is available for Cyclone V E, GX, SE, and SX devices with the "SC" suffix in the part number. For device availability and ordering, contact your local Intel sales representatives.



Maximum Resources

Table 4. Maximum Resource Counts for Cyclone V E Devices

Res	ource			Member Code		
		A2	A4	A5	A7	A9
Logic Elements	(LE) (K)	25	49	77	150	301
ALM		9,430	18,480	29,080	56,480	113,560
Register		37,736	73,920	116,320	225,920	454,240
Memory (Kb)	M10K	1,760	3,080	4,460	6,860	12,200
	MLAB	196	303	424	836	1,717
Variable-precisi	on DSP Block	25	66	150	156	342
18 x 18 Multipli	er	50	132	300	312	684
PLL		4	4	6	7	8
GPIO		224	224	240	480	480
LVDS	Transmitter	56	56	60	120	120
	Receiver	56	56	60	120	120
Hard Memory C	ontroller	1	1	2	2	2



Related Information

True LVDS Buffers in Devices, I/O Features in Cyclone V Devices Provides the number of LVDS channels in each device package.

Package Plan

Table 5. Package Plan for Cyclone V E Devices

Member Code	M383 (13 mm)	M484 (15 mm)	U324 (15 mm)	F256 (17 mm)	U484 (19 mm)	F484 (23 mm)	F672 (27 mm)	F896 (31 mm)
	GPIO							
A2	223	-	176	128	224	224	-	_
A4	223	-	176	128	224	224	-	_
A5	175	-	_	_	224	240	-	_
A7	-	240	_	_	240	240	336	480
A9	-	-	-	_	240	224	336	480

Cyclone V GX

This section provides the available options, maximum resource counts, and package plan for the Cyclone V GX devices.

The information in this section is correct at the time of publication. For the latest information and to get more details, refer to the *Product Selector Guide*.

Related Information

Product Selector Guide

Provides the latest information about Intel products.



Resource		Member Code						
		C3	C4	C5	C7	С9		
LVDS	Transmitter	52	84	84	120	140		
	Receiver	52	84	84	120	140		
PCIe Hard IP Blo	PCIe Hard IP Block		2	2	2	2		
Hard Memory Controller		1	2	2	2	2		

Related Information

True LVDS Buffers in Devices, I/O Features in Cyclone V Devices Provides the number of LVDS channels in each device package.

Package Plan

Table 7. Package Plan for Cyclone V GX Devices

Member Code	M3 (11 i		M3 (13 I		M4 (15 i		U3 (15 i		U4 (19 1	84 mm)
	GPIO	XCVR								
C3	_	_	_	_	_	_	144	3	208	3
C4	129	4	175	6	_	_	_	-	224	6
C5	129	4	175	6	_	_	_	_	224	6
C7	—	—	—	—	240	3	—		240	6
C9	_	_	_	_	_	_	_		240	5

Member Code	F4 (23 i	84 mm)	F6 (27 i		F896 (31 mm)		F1152 (35 mm)	
	GPIO	XCVR	GPIO	XCVR	GPIO	XCVR	GPIO	XCVR
C3	208	3	_	_	_	_	_	-
C4	240	6	336	6	_	_	_	-
C5	240	6	336	6	_	_	_	-
C7	240	6	336	9	480	9	_	-
C9	224	6	336	9	480	12	560	12

Cyclone V GT

This section provides the available options, maximum resource counts, and package plan for the Cyclone V GT devices.

The information in this section is correct at the time of publication. For the latest information and to get more details, refer to the *Product Selector Guide*.

Related Information

Product Selector Guide

Provides the latest information about Intel products.





Cyclone V SX

This section provides the available options, maximum resource counts, and package plan for the Cyclone V SX devices.

The information in this section is correct at the time of publication. For the latest information and to get more details, refer to the *Product Selector Guide*.

Related Information

Product Selector Guide

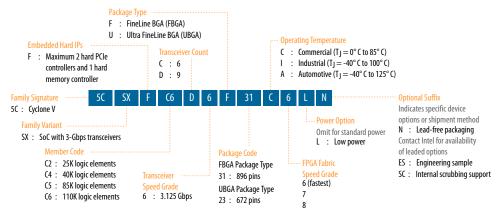
Provides the latest information about Intel products.

Available Options

Figure 5. Sample Ordering Code and Available Options for Cyclone V SX Devices

The SEU internal scrubbing feature is available for Cyclone V E, GX, SE, and SX devices with the "SC" suffix in the part number. For device availability and ordering, contact your local Intel sales representatives.

Cyclone V SE and SX low-power devices (L power option) offer 30% static power reduction for devices with 25K LE and 40K LE, and 20% static power reduction for devices with 85K LE and 110K LE.



Maximum Resources

Table 12. Maximum Resource Counts for Cyclone V SX Devices

Reso	urce		Member Code						
		C2	C4	C5	C6				
Logic Elements (LE) (K)		25	40	85	110				
ALM		9,430	15,880	32,070	41,910				
Register		37,736	60,376	128,300	166,036				
Memory (Kb)	M10K	1,400	2,700	3,970	5,570				
	MLAB	138	231	480	621				
Variable-precision D	SP Block	36	84	87	112				
18 x 18 Multiplier		72	168	174	224				
FPGA PLL		5	5	6	6				
			•		continued.				

Cyclone V Device Overview CV-51001 | 2018.05.07



F	Resource		Membe	r Code	
		C2	C4	C5	C6
HPS PLL		3	3	3	3
3 Gbps Transce	iver	6	6	9	9
FPGA GPIO ⁽⁸⁾		145	145	288	288
HPS I/O		181	181	181	181
LVDS	Transmitter	32	32	72	72
	Receiver	37	37	72	72
PCIe Hard IP Bl	lock	2	2	2 ⁽⁹⁾	2 (9)
FPGA Hard Memory Controller		1	1	1	1
HPS Hard Memory Controller		1	1	1	1
Arm Cortex-A9	MPCore Processor	Dual-core	Dual-core	Dual-core	Dual-core

Related Information

True LVDS Buffers in Devices, I/O Features in Cyclone V Devices Provides the number of LVDS channels in each device package.

Package Plan

Table 13.Package Plan for Cyclone V SX Devices

The HPS I/O counts are the number of I/Os in the HPS and does not correlate with the number of HPS-specific I/O pins in the FPGA. Each HPS-specific pin in the FPGA may be mapped to several HPS I/Os.

Member Code	U672 (23 mm)			F896 (31 mm)			
	FPGA GPIO	HPS I/O	XCVR	FPGA GPIO	HPS I/O	XCVR	
C2	145	181	6	_	_	_	
C4	145	181	6	_	_	_	
C5	145	181	6	288	181	9	
C6	145	181	6	288	181	9	

Cyclone V ST

This section provides the available options, maximum resource counts, and package plan for the Cyclone V ST devices.

The information in this section is correct at the time of publication. For the latest information and to get more details, refer to the *Product Selector Guide*.

⁽⁸⁾ The number of GPIOs does not include transceiver I/Os. In the Intel Quartus Prime software, the number of user I/Os includes transceiver I/Os.

⁽⁹⁾ 1 PCIe Hard IP Block in U672 package.



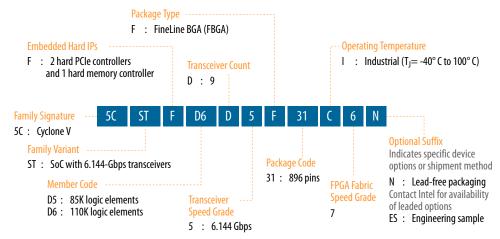
Related Information

Product Selector Guide

Provides the latest information about Intel products.

Available Options

Figure 6. Sample Ordering Code and Available Options for Cyclone V ST Devices



Maximum Resources

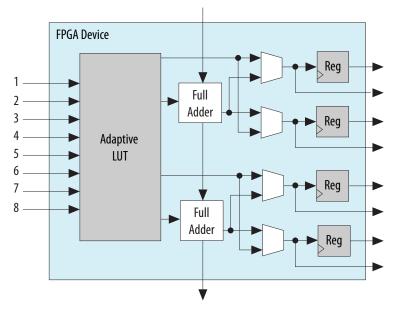
Table 14. Maximum Resource Counts for Cyclone V ST Devices

Res	ource	Member	r Code
		D5	D6
Logic Elements (LE) (K)		85	110
ALM		32,070	41,910
Register		128,300	166,036
Memory (Kb)	M10K	3,970	5,570
	MLAB	480	621
Variable-precision DSP Block		87	112
18 x 18 Multiplier		174	224
FPGA PLL		6	6
HPS PLL		3	3
6.144 Gbps Transceiver	14 Gbps Transceiver		9
FPGA GPIO ⁽¹⁰⁾	GA GPIO ⁽¹⁰⁾		288
HPS I/O		181	181
LVDS	Transmitter	72	72
	-		continued

⁽¹⁰⁾ The number of GPIOs does not include transceiver I/Os. In the Intel Quartus Prime software, the number of user I/Os includes transceiver I/Os.



Figure 8. ALM for Cyclone V Devices



You can configure up to 25% of the ALMs in the Cyclone V devices as distributed memory using MLABs.

Related Information

Embedded Memory Capacity in Cyclone V Devices on page 21 Lists the embedded memory capacity for each device.

Variable-Precision DSP Block

Cyclone V devices feature a variable-precision DSP block that supports these features:

- Configurable to support signal processing precisions ranging from 9 x 9, 18 x 18 and 27 x 27 bits natively
- A 64-bit accumulator
- A hard preadder that is available in both 18- and 27-bit modes
- Cascaded output adders for efficient systolic finite impulse response (FIR) filters
- Internal coefficient register banks, 8 deep, for each multiplier in 18- or 27-bit mode
- Fully independent multiplier operation
- A second accumulator feedback register to accommodate complex multiplyaccumulate functions
- Fully independent Efficient support for single-precision floating point arithmetic
- The inferability of all modes by the Intel Quartus Prime design software



Table 16. Variable-Precision DSP Block Configurations for Cyclone V Devices

Usage Example	Multiplier Size (Bit)	DSP Block Resource
Low precision fixed point for video applications	Three 9 x 9	1
Medium precision fixed point in FIR filters	Two 18 x 18	1
FIR filters and general DSP usage	Two 18 x 18 with accumulate	1
High precision fixed- or floating-point implementations	One 27 x 27 with accumulate	1

You can configure each DSP block during compilation as independent three 9 x 9, two 18×18 , or one 27×27 multipliers. With a dedicated 64 bit cascade bus, you can cascade multiple variable-precision DSP blocks to implement even higher precision DSP functions efficiently.

Table 17. Number of Multipliers in Cyclone V Devices

The table lists the variable-precision DSP resources by bit precision for each Cyclone V device.

Variant	Member Code	Variable- precision DSP Block		Independent Input and Output Multiplications Operator			18 x 18 Multiplier Adder
	DSP Block	9 x 9 Multiplier	18 x 18 Multiplier	27 x 27 Multiplier	Adder Mode	Summed with 36 bit Input	
Cyclone V E	A2	25	75	50	25	25	25
	A4	66	198	132	66	66	66
-	A5	150	450	300	150	150	150
	A7	156	468	312	156	156	156
	A9	342	1,026	684	342	342	342
Cyclone V	C3	57	171	114	57	57	57
GX	C4	70	210	140	70	70	70
-	C5	150	450	300	150	150	150
	C7	156	468	312	156	156	156
	C9	342	1,026	684	342	342	342
Cyclone V GT	D5	150	450	300	150	150	150
	D7	156	468	312	156	156	156
-	D9	342	1,026	684	342	342	342
Cyclone V SE	A2	36	108	72	36	36	36
	A4	84	252	168	84	84	84
-	A5	87	261	174	87	87	87
	A6	112	336	224	112	112	112
Cyclone V SX	C2	36	108	72	36	36	36
-	C4	84	252	168	84	84	84
	C5	87	261	174	87	87	87
							continued



Member		M10K		ML	Total RAM Bit	
Variant	Code	Block	RAM Bit (Kb)	Block	RAM Bit (Kb)	(Kb)
Cyclone V GT	D5	446	4,460	679	424	4,884
	D7	686	6,860	1338	836	7,696
	D9	1,220	12,200	2748	1,717	13,917
Cyclone V SE	A2	140	1,400	221	138	1,538
	A4	270	2,700	370	231	2,460
	A5	397	3,970	768	480	4,450
	A6	553	5,530	994	621	6,151
Cyclone V SX	C2	140	1,400	221	138	1,538
	C4	270	2,700	370	231	2,460
	C5	397	3,970	768	480	4,450
	C6	553	5,530	994	621	6,151
Cyclone V ST	D5	397	3,970	768	480	4,450
	D6	553	5,530	994	621	6,151

Embedded Memory Configurations

Table 19. Supported Embedded Memory Block Configurations for Cyclone V Devices

This table lists the maximum configurations supported for the embedded memory blocks. The information is applicable only to the single-port RAM and ROM modes.

Memory Block	Depth (bits)	Programmable Width
MLAB	32	x16, x18, or x20
M10K	256	x40 or x32
	512	x20 or x16
	1К	x10 or x8
	2К	x5 or x4
	4К	x2
	8К	×1

Clock Networks and PLL Clock Sources

550 MHz Cyclone V devices have 16 global clock networks capable of up to operation. The clock network architecture is based on Intel's global, quadrant, and peripheral clock structure. This clock structure is supported by dedicated clock input pins and fractional PLLs.

Note: To reduce power consumption, the Intel Quartus Prime software identifies all unused sections of the clock network and powers them down.



External Memory Performance

Table 20. External Memory Interface Performance in Cyclone V Devices

The maximum and minimum operating frequencies depend on the memory interface standards and the supported delay-locked loop (DLL) frequency listed in the device datasheet.

Interface	Voltage	Maximum Free	quency (MHz)	Minimum Frequency (MHz)	
	(V)	Hard Controller	Soft Controller		
DDR3 SDRAM	1.5	400	303	303	
	1.35	400	303	303	
DDR2 SDRAM	1.8	400	300	167	
LPDDR2 SDRAM	1.2	333	300	167	

Related Information

External Memory Interface Spec Estimator

For the latest information and to estimate the external memory system performance specification, use Intel's External Memory Interface Spec Estimator tool.

HPS External Memory Performance

Table 21. HPS External Memory Interface Performance

The hard processor system (HPS) is available in Cyclone V SoC devices only.

Interface	Voltage (V)	HPS Hard Controller (MHz)
DDR3 SDRAM	1.5	400
	1.35	400
DDR2 SDRAM	1.8	400
LPDDR2 SDRAM	1.2	333

Related Information

External Memory Interface Spec Estimator

For the latest information and to estimate the external memory system performance specification, use Intel's External Memory Interface Spec Estimator tool.

Low-Power Serial Transceivers

Cyclone V devices deliver the industry's lowest power 6.144 Gbps transceivers at an estimated 88 mW maximum power consumption per channel. Cyclone V transceivers are designed to be compliant with a wide range of protocols and data rates.

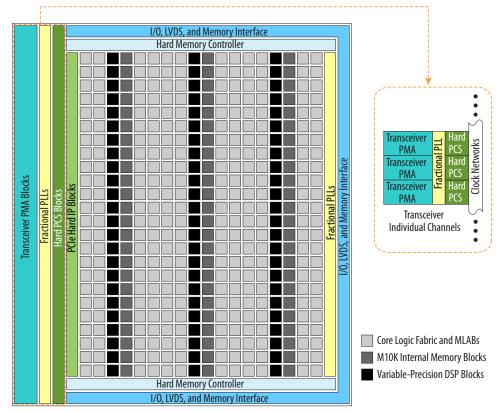
Transceiver Channels

The transceivers are positioned on the left outer edge of the device. The transceiver channels consist of the physical medium attachment (PMA), physical coding sublayer (PCS), and clock networks.



Figure 10. Device Chip Overview for Cyclone V GX and GT Devices

The figure shows a Cyclone V FPGA with transceivers. Different Cyclone V devices may have a different floorplans than the one shown here.



PMA Features

To prevent core and I/O noise from coupling into the transceivers, the PMA block is isolated from the rest of the chip—ensuring optimal signal integrity. For the transceivers, you can use the channel PLL of an unused receiver PMA as an additional transmit PLL.

Table 22. PMA Features of the Transceivers in Cyclone V Devices

Features	Capability
Backplane support	Driving capability up to 6.144 Gbps
PLL-based clock recovery	Superior jitter tolerance
Programmable deserialization and word alignment	Flexible deserialization width and configurable word alignment pattern
Equalization and pre-emphasis	 Up to 14.37 dB of pre-emphasis and up to 4.7 dB of equalization No decision feedback equalizer (DFE)
Ring oscillator transmit PLLs	614 Mbps to 6.144 Gbps
Input reference clock range	20 MHz to 400 MHz
Transceiver dynamic reconfiguration	Allows the reconfiguration of a single channel without affecting the operation of other channels





PCS Support	Data Rates (Gbps)	Transmitter Data Path Feature	Receiver Data Path Feature
Serial ATA Gen1 and Gen2	1.5 and 3.0	 Custom PHY IP core with preset feature Electrical idle 	 Custom PHY IP core with preset feature Signal detect Wider spread of asynchronous SSC
CPRI 4.1 ⁽¹⁶⁾	0.6144 to 6.144	Dedicated deterministic latency PHY IP core	Dedicated deterministic latency PHY IP core
OBSAI RP3	0.768 to 3.072	Transmitter (TX) manual bit-slip mode	Receiver (RX) deterministic latency state machine
V-by-One HS	Up to 3.75	Custom PHY IP core	Custom PHY IP core
DisplayPort 1.2 ⁽¹⁷⁾	1.62 and 2.7		Wider spread of asynchronous SSC

SoC with HPS

Each SoC combines an FPGA fabric and an HPS in a single device. This combination delivers the flexibility of programmable logic with the power and cost savings of hard IP in these ways:

- Reduces board space, system power, and bill of materials cost by eliminating a discrete embedded processor
- Allows you to differentiate the end product in both hardware and software, and to support virtually any interface standard
- Extends the product life and revenue through in-field hardware and software updates

HPS Features

The HPS consists of a dual-core Arm Cortex-A9 MPCore processor, a rich set of peripherals, and a shared multiport SDRAM memory controller, as shown in the following figure.

⁽¹⁶⁾ High-voltage output mode (1000-BASE-CX) is not supported.

⁽¹⁷⁾ Pending characterization.



Note: Although the FPGA fabric and HPS are on separate power domains, the HPS must remain powered up during operation while the FPGA fabric can be powered up or down as required.

Related Information

Cyclone V Device Family Pin Connection Guidelines

Provides detailed information about power supply pin connection guidelines and power regulator sharing.

Hardware and Software Development

For hardware development, you can configure the HPS and connect your soft logic in the FPGA fabric to the HPS interfaces using the Platform Designer (Standard) system integration tool in the Intel Quartus Prime software.

For software development, the Arm-based SoC devices inherit the rich software development ecosystem available for the Arm Cortex-A9 MPCore processor. The software development process for Intel SoCs follows the same steps as those for other SoC devices from other manufacturers. Support for Linux, VxWorks[®], and other operating systems is available for the SoCs. For more information on the operating systems support availability, contact the Intel sales team.

You can begin device-specific firmware and software development on the Intel SoC Virtual Target. The Virtual Target is a fast PC-based functional simulation of a target development system—a model of a complete development board that runs on a PC. The Virtual Target enables the development of device-specific production software that can run unmodified on actual hardware.

Related Information

International Altera Sales Support Offices

Dynamic and Partial Reconfiguration

The Cyclone V devices support dynamic reconfiguration and partial reconfiguration.

Dynamic Reconfiguration

The dynamic reconfiguration feature allows you to dynamically change the transceiver data rates, PMA settings, or protocols of a channel, without affecting data transfer on adjacent channels. This feature is ideal for applications that require on-the-fly multiprotocol or multirate support. You can reconfigure the PMA and PCS blocks with dynamic reconfiguration.

Partial Reconfiguration

Note: The partial reconfiguration feature is available for Cyclone V E, GX, SE, and SX devices with the "SC" suffix in the part number. For device availability and ordering, contact your local Intel sales representatives.

Partial reconfiguration allows you to reconfigure part of the device while other sections of the device remain operational. This capability is important in systems with critical uptime requirements because it allows you to make updates or adjust functionality without disrupting services.



Apart from lowering cost and power consumption, partial reconfiguration increases the effective logic density of the device because placing device functions that do not operate simultaneously is not necessary. Instead, you can store these functions in external memory and load them whenever the functions are required. This capability reduces the size of the device because it allows multiple applications on a single device—saving the board space and reducing the power consumption.

Intel simplifies the time-intensive task of partial reconfiguration by building this capability on top of the proven incremental compile and design flow in the Intel Quartus Prime design software. With the Intel solution, you do not need to know all the intricate device architecture details to perform a partial reconfiguration.

Partial reconfiguration is supported through the FPP x16 configuration interface. You can seamlessly use partial reconfiguration in tandem with dynamic reconfiguration to enable simultaneous partial reconfiguration of both the device core and transceivers.

Enhanced Configuration and Configuration via Protocol

Cyclone V devices support 1.8 V, 2.5 V, 3.0 V, and 3.3 V programming voltages and several configuration schemes.

Mode	Data Width	Max Clock Rate (MHz)	Max Data Rate (Mbps)	Decompressi on	Design Security	Partial Reconfigurat ion ⁽¹⁸⁾	Remote System Update
AS through the EPCS and EPCQ serial configuration device	1 bit, 4 bits	100	_	Yes	Yes	_	Yes
PS through CPLD or external microcontroller	1 bit	125	125	Yes	Yes	_	_
FPP	8 bits	125	_	Yes	Yes	_	Parallel flash
	16 bits	125	_	Yes	Yes	Yes	loader
CvP (PCIe)	x1, x2, and x4 lanes	-	_	Yes	Yes	Yes	_
JTAG	1 bit	33	33	-	_	_	_

 Table 24.
 Configuration Schemes and Features Supported by Cyclone V Devices

Instead of using an external flash or ROM, you can configure the Cyclone V devices through PCIe using CvP. The CvP mode offers the fastest configuration rate and flexibility with the easy-to-use PCIe hard IP block interface. The Cyclone V CvP implementation conforms to the PCIe 100 ms power-up-to-active time requirement.

Related Information

Configuration via Protocol (CvP) Implementation in Intel FPGAs User Guide Provides more information about CvP.

⁽¹⁸⁾ The partial reconfiguration feature is available for Cyclone V E, GX, SE, and SX devices with the "SC" suffix in the part number. For device availability and ordering, contact your local Intel sales representatives.



Power Management

Leveraging the FPGA architectural features, process technology advancements, and transceivers that are designed for power efficiency, the Cyclone V devices consume less power than previous generation Cyclone FPGAs:

- Total device core power consumption—less by up to 40%.
- Transceiver channel power consumption—less by up to 50%.

Additionally, Cyclone V devices contain several hard IP blocks that reduce logic resources and deliver substantial power savings of up to 25% less power than equivalent soft implementations.

Document Revision History for Cyclone V Device Overview

Document Version	Changes
2018.05.07	 Added the low power option ("L" suffix) for Cyclone V SE and Cyclone V SX devices in the Sample Ordering Code and Available Options diagrams. Rebranded as Intel.

Date	Version	Changes
December 2017	2017.12.18	Updated ALM resources for Cyclone V E, Cyclone V SE, Cyclone V SX, and Cyclone V ST devices.
June 2016	2016.06.10	Updated Cyclone V GT speed grade to -7 in Sample Ordering Code and Available Options for Cyclone V GT Devices diagram.
December 2015	2015.12.21	 Added descriptions to package plan tables for Cyclone V GT and ST devices. Changed instances of <i>Quartus II</i> to <i>Quartus Prime</i>.
June 2015	2015.06.12	 Replaced a note to partial reconfiguration feature. Note: The partial reconfiguration feature is available for Cyclone V E, GX, SE, and SX devices with the "SC" suffix in the part number. For device availability and ordering, contact your local Altera sales representatives. Updated logic elements (LE) (K) for the following devices: Cyclone V E A7: Updated from 149.5 to 150 Cyclone V GX C3: Updated from 149.7 to 150 Cyclone V GT D7: Updated from 149.5 to 150 Cyclone V GT D7: Updated from 149.5 to 150 Updated MLAB (Kb) in Maximum Resource Counts for Cyclone V GX Devices table as follows: Cyclone V GX C3: Updated from 291 to 182 Cyclone V GX C4: Updated from 678 to 424 Cyclone V GX C7: Updated from 1,338 to 836 Cyclone V GX C9: Updated from 1,717
	1	continued

Cyclone V Device Overview CV-51001 | 2018.05.07



Cyclone V SE and SX devices. December 2013 2013.12.26 Corrected single or dual-core ARM Cortex-A9 MPCore processor-up to 925 Mitz from 800 Mitz. Removed "Preliminary" texts from Ordering Code figures, Maximum Resources, Package Plan and I/O Vertical Migration tables. Removed the note "The number of GPIOs does not include transceiver I/Os. In the Quartus II software, the number of user I/Os includes transceiver I/Os. In the Maximum Resources Counts table for Cyclone V E and SE. Added leaded package options. Removed the note "The number of PLLs includes guerant. Updated Timbedded Hard IPs for Cyclone V GT devices to indicate Maximum 2 hard PCIe and 2 hard memory controllers. Addeel deaded package options. Removed the note "The number of PLLs includes gueran-purpose fractional PLLs and transceiver fractional PLLs." for all PLLs in the Maximum Resource Counts table. Corrected max LVDS counts for transmitter and receiver for Cyclone V E A5 device from 34 to 50. Corrected variable-precision DSP block, 27 x 27 multiplier, 18 x 18 multiplier adder summed with 36 bit input for Cyclone V SE devices from 116 to 150. Corrected VAS and VAS are validated and VA as well as SX C2 and C4 devices from 35 to 32. Corrected VDS transmitter for Cyclone V SE A2 and A4 as well as SX C2 and C4 devices from 35 to 32. Corrected VAS from 35 to 32. Corrected VADI is supported through the soft PCS in the PCS features for Cyclone V SE A2 and A4 as well as SX C2 and C4 devices from 35 to 32. Corrected VADI is supported through the soft PCS in the PCS features for Cyclone V SE A2 and A4 a	Date	Version	Changes
MHz from 800 MHz. Removed "Preliminary" texts from Ordering Code figures, Maximum Resources, Package Plan and I/O Vertical Migration tables. Removed the note "The number of GPI05 does not include transceiver I/Os. In the Quartus II software, the number of user /Os includes transceiver I/Os. The GPI05 in the Maximum Resource Counts table for Cyclone V E and SE. • Added limk to Altera Product Selector for each device variant. • Updated Embedded Hard IPs for Cyclone V GT devices to indicate Maximum 2 hard PCI2 and 2 hard memory controllers. • Added leaded package options. • Removed the note. "The number of PLLs includes general-purpose fractional PLLs and transceiver fractional PLLs." for all PLLs in the Maximum Resource Counts table. • Corrected max LVDS counts for transmitter and receiver for Cyclone V E AS device from 14 to 120. • Corrected max LVDS counts for transmitter and receiver for Cyclone V E AS device from 14 to 10 10. • Corrected 18 x 18 multiplier or Cyclone V SE devices from 116 to 168. • Corrected 18 x 18 multiplier or Cyclone V SE devices from 116 to 168. • Corrected 1VDS transmitter for Cyclone V SE A2 and A4 as well as SX C2 and C4 devices from 31 to 32. • Corrected 1VDS reavier for Cyclone V SE devices ordering cod from 4 to 5. • Updated the DDR3 SDRAM for the maximum frequency's soft controller and the minimum frequency from 300 to 303 for vollege 1.35V. • Added inko XHuri's Exchanal Memory Spec Estimator tool to the topics listing the external Memory Spec Estimator. • Updated the DDR3 SDRAM for the maximum frequency's soft controller and the minimum frequency from 300 to 30	July 2014	2014.07.07	Updated the I/O vertical migration figure to clarify the migration capability of Cyclone V SE and SX devices.
 Corrected 18 x 18 multiplier for Cyclone V SE devices from 116 to 168. Corrected 9 x 9 multiplier for Cyclone V SE devices from 174 to 252. Corrected LVDS transmitter for Cyclone V SE A2 and A4 as well as SX C2 and C4 devices from 31 to 32. Corrected LVDS receiver for Cyclone V SE A2 and A4 as well as SX C2 and C4 devices from 35 to 37. Corrected transceiver speed grade for Cyclone V ST devices ordering code from 4 to 5. Updated the DDR3 SDRAM for the maximum frequency's soft controller and the minimum frequency from 300 to 303 for voltage 1.35V. Added links to Altera's External Memory Spec Estimator tool to the topics listing the external memory interface performance. Corrected XAUI is supported through the soft PCS in the PCS features for Cyclone V. Added links to the known document issues in the Knowledge Base. Moved all links to the Related Information section of respective topics for easy reference. Corrected the Supporting Feature in Table 1 of Increased bandwidth capacity to '6.144 Gbps'. Updated Description in Table 2 of Low-power high-speed serial interface to '6.144 Gbps'. Updated Description in Table 3 of Cyclone V GT to '6.144 Gbps'. Updated Description in Table 3 of cyclone V adding 'F : 4'. Updated LVDS in the Maximum Resource Counts tables to include Transmitter and Receiver values. Updated LVDS in the Maximum Resource Counts tables to include Transmitter and Receiver values. Updated the GPI0 count to '129' for the M33 for the Cyclone V GX 64 device 	December 2013	2013.12.26	 Corrected single or dual-core ARM Cortex-A9 MPCore processor-up to 925 MHz from 800 MHz. Removed "Preliminary" texts from Ordering Code figures, Maximum Resources, Package Plan and I/O Vertical Migration tables. Removed the note "The number of GPIOs does not include transceiver I/Os. In the Quartus II software, the number of user I/Os includes transceiver I/Os." for GPIOs in the Maximum Resource Counts table for Cyclone V E and SE. Added link to Altera Product Selector for each device variant. Updated Embedded Hard IPs for Cyclone V GT devices to indicate Maximum 2 hard PCIe and 2 hard memory controllers. Added leaded package options. Removed the note "The number of PLLs includes general-purpose fractional PLLs and transceiver fractional PLLs." for all PLLs in the Maximum Resource Counts table. Corrected max LVDS counts for transmitter and receiver for Cyclone V E A9 device from 140 to 120. Corrected variable-precision DSP block, 27 x 27 multiplier, 18 x 18 multiplier adder mode and 18 x 18 multiplier adder summed with 36 bit
 May 2013 2013.05.06 Added link to the known document issues in the Knowledge Base. Moved all links to the Related Information section of respective topics for easy reference. Corrected the title to the PCIe hard IP topic. Cyclone V devices support only PCIe Gen1 and Gen2. Updated Supporting Feature in Table 1 of Increased bandwidth capacity to '6.144 Gbps'. Updated Description in Table 2 of Low-power high-speed serial interface to '6.144 Gbps'. Updated Description in Table 3 of Cyclone V GT to '6.144 Gbps'. Updated the M386 package to M383 for Figure 1, Figure 2 and Figure 3. Updated LVDS in the Maximum Resource Counts tables to include Transmitter and Receiver values. Updated the m301 and M383 packages from the Cyclone V GX C4 device Updated the GPIO count to '129' for the M301 package of the Cyclone V 			 Corrected 18 x 18 multiplier for Cyclone V SE devices from 116 to 168. Corrected 9 x 9 multiplier for Cyclone V SE devices from 174 to 252. Corrected LVDS transmitter for Cyclone V SE A2 and A4 as well as SX C2 and C4 devices from 31 to 32. Corrected LVDS receiver for Cyclone V SE A2 and A4 as well as SX C2 and C4 devices from 35 to 37. Corrected transceiver speed grade for Cyclone V ST devices ordering code from 4 to 5. Updated the DDR3 SDRAM for the maximum frequency's soft controller and the minimum frequency from 300 to 303 for voltage 1.35V. Added links to Altera's External Memory Spec Estimator tool to the topics listing the external memory interface performance. Corrected XAUI is supported through the soft PCS in the PCS features for Cyclone V.
Updated 5 Gbps to '6.144 Gbps' forCyclone V GT device.	May 2013	2013.05.06	 Added link to the known document issues in the Knowledge Base. Moved all links to the Related Information section of respective topics for easy reference. Corrected the title to the PCIe hard IP topic. Cyclone V devices support only PCIe Gen1 and Gen2. Updated Supporting Feature in Table 1 of Increased bandwidth capacity to '6.144 Gbps'. Updated Description in Table 2 of Low-power high-speed serial interface to '6.144 Gbps'. Updated Description in Table 3 of Cyclone V GT to '6.144 Gbps'. Updated the M386 package to M383 for Figure 1, Figure 2 and Figure 3. Updated Figure 2 and Figure 3 for Transceiver Count by adding 'F : 4'. Updated LVDS in the Maximum Resource Counts tables to include Transmitter and Receiver values. Updated the M301 and M383 packages from the Cyclone V GX C4 device. Updated the GPIO count to '129' for the M301 package of the Cyclone V GX C5 device.



GX, and GT.Added ordering code for five-transceiver devices for Cyclone V GT and ST.Updated the vertical migration table to add MBGA packages.Added performance information for HPS memory controller.Removed DDR3U support.Updated Cyclone V ST speed grade information.Added information on maximum transceiver channel usage restrictions for PCI Gen2 and CPRI at 4.9152 Gbps transmit jitter compliance.Added note on the differences between GPIO reported in Overview with User I/O numbers shown in the Quartus II software.July 20122.1Added support for PCIE Gen2 x4 lane configuration (PCIe-compatible)June 20122.0Restructured the document.Added the "Embedded Memory Capacity" and "Embedded Memory Configurations" sections.Added Table 1, Table 3, Table 16, Table 19, and Table 20.Updated Table 2, Table 4, Table 5, Table 6, Table 7, Table 8, Table 9, Table	Date	Version	Changes
and A6, SX C4 and C6, ST D6 devices. Updated PFCA PLL for Maximum Resource Counts for Cyclone V SE A2, SX (2, devices). Removed 33 x 36' from the Variable-Precision DSP Block. Updated Mariable-precision DSP Blocks and 18 x 18 Multiplier for Maximum Resource Counts for Cyclone V SX C4 device. Updated Figure 7 which shows the 1/0 vertical migration table. Updated Table 17 for Cyclone V SX C4 device. Updated Table 17 for Cyclone V SX C4 device. Updated Table 17 for Cyclone V SX C4 device. Updated Table 17 for Cyclone V SX C4 device. Updated Table 17 for Cyclone V SX C4 device. Updated Table 17 for Cyclone V SX C4 device. Updated Capability in Cable 22 of Backplane support to 76.144 Gbps'. Updated the Capability in Table 22 of Backplane support to 76.144 Gbps'. Updated the Data Rates (Gbps) in Table 23 of CPRI 4.1 to 76.144 Gbps'. Updated the Data Rates (Gbps) in Table 23 of CPRI 4.1 to 76.144 Gbps'. Updated the GPIC ondurts for the MBGA packages. Updated the GPIC onducts for the MBGA packages. Updated the QPIC counts for the MBGA packages. Updated the Wertical migration table for vertical migration of the U484 packages. Updated the Vertical migration table for vertical migration of the U484 packages. Updated the Wertical migration table for vertical migration of the U484 packages. Up			and A6.
C2, devices. • Removed '3s x 35' from the Variable-Precision DSP Block. • Updated Variable-precision DSP Blocks and 18 x 18 Multiplier for Maximum Resource Counts for Cyclone V SX C4 device. • Updated Her HPS 1/O counts for Cyclone V SX C4 device. • Updated Figure 7 which shows the 1/O vertical migration table. • Updated Embedded Memory Capacity and Distribution table for Cyclone V SK C4 device. • Updated Embedded Memory Capacity and Distribution table for Cyclone V SK C4 and A6, SX C4 and C6, ST D6 devices. • Removed 'Counter reconfiguration' from the PLL Features. • Updated Cbps. • Removed 'Distributed Memory' symbol. • Updated the Capability in Table 22 of Backplane support to '6.144 Gbps'. • Updated the Capability in Table 23 of 3 Gbps to '6 Gbps 2. • Updated the Data Rates (Gbps) in Table 23 of 3 Gbps and 6 Gbps Basic to '6.144 Gbps'. • Updated the Data Rates (Gbps) in Table 23 of 3 Gbps to '6 Gbps'. • Updated the Data Rates (Gbps) in Table 23 of 3 Gbps to '6 Gbps'. • Updated the partial reconfiguration is an advanced feature. Contact Altera for support of the feature. • Updated the GPIO counts for the MBGA packages. • Updated the GPIO counts for the MBGA packages. • Updated the Vertical migration table for vertical migration of the U484 packages. • Updated the Vertical migration table for vertical migration the U484 packages.			and A6, SX C4 and C6, ST D6 devices.
Image: Second			
Maximum Resource Counts for Cyclone V SE, SX, and ST device. Updated Figure 7 which shows the I/O vertical migration table. Updated Embedded Memory Capacity and Distribution table for Cyclone V SE A and A6, SX C4 and C6, ST D6 devices. Removed Counter reconfiguration if nor the PLL Features. Updated Low-Power Serial Transceivers by replacing 5 Gbps with 6,144 Gbps. Removed Distributed Memory' symbol. Updated Capability in Table 22 of Backplane support to '6.144 Gbps'. Updated Capability in Table 22 of Backplane support to '6.144 Gbps'. Updated the Data Rates (Gbps) in Table 23 of 3 Gbps and 6 Gbps Basic to '6.144 Gbps'. Updated the Data Rates (Gbps) in Table 23 of CPRI 4.1 to '6.144 Gbps'. Updated the Data Rates (Gbps) in Table 23 of CPRI 4.1 to '6.144 Gbps'. Updated the Data Rates (Gbps) in Table 23 of CPRI 4.1 to '6.144 Gbps'. Updated the Data Rates (Gbps) in Table 23 of CPRI 4.1 to '6.144 Gbps'. Updated the Data Rates (Gbps) in Table 23 of CPRI 4.1 to '6.144 Gbps'. Updated the POI ond transceiver counts for the MBGA packages. Updated the GPIO counts for the U844 package of the Cyclone V E A9, GX C9, and GT D9 devices. Updated the GPIO ounts for the U484 package of the Cyclone V E A9, GX C9, and GT D9 devices. Updated the GPIO counts for the U484 packages for Cyclone V E GX, and GT. Added ordering code for five-transceiver devices for Cyclone V E GX, and GT. <			 Removed '36 x 36' from the Variable-Precision DSP Block.
•Updated Figure 7 which shows the L/O vertical migration table.•Updated Table 17 for Cyclone V SX C4 device.•Updated Embedded Memory Capacity and Distribution table for Cyclone V SE A4 and A6, SX C4 and C6, ST D5 devices.•Removed 'Counter reconfiguration' from the PLL Features.•Updated Low-Power Serial Transceivers by replacing 5 Gbps with 6.144 Gbps.•Removed 'Distributed Memory' symbol.•Updated Capability in Table 22 of Backplane support to '6.144 Gbps'.•Updated the CAsability in Table 23 form 5 Gbps to '6 Gbps'.•Updated the PData Rates (Gbps) in Table 23 of 3 Gbps and 6 Gbps Basic to for 144 Gbps'.•Updated the Data Rates (Gbps) in Table 23 of CPRI 4.1 to '6.144 Gbps'.•Updated the GPIC counts for the MBGA packages.•Updated the GPIO counts for the U844 package of the Cyclone V E A9, GX C9, and GT 09 devices.•Updated the Wertical migration table for vertical migration of the U484 packages.•Updated the WHGA packages and additional U484 packages for Cyclone V E GX, and GT.•Added ardering code for five-transceiver devices for Cyclone V E GX, and GT.•Added ordering code for five-transceiver devices for Cyclone V G GX, and GT.••Added ordering code for five-transceiver devices for Cyclone V G GX, and GT.••••••••••••••••••••••			
• Updated Table 17 for CyClone V SX C4 device. • Updated Embedded Memory Capacity and Distribution table for Cyclone V SE A4 and A6, SX C4 and C6, ST b6 devices. • Removed 'Counter reconfiguration' from the PLL Features. • Updated Low-Power Serial Transceivers by replacing 5 Gbps with 6.144 Gbps. • Removed 'Distributed Memory' symbol. • Updated the Capability in Table 22 of Ring oscillator transmit PLLs with 6.144 Gbps. • Updated the PCS Support in Table 23 for 3 Gbps and 6 Gbps Basic to '6.144 Gbps'. • Updated the Data Rates (Gbps) in Table 23 of 3 Gbps and 6 Gbps Basic to '6.144 Gbps'. • Updated the Data Rates (Gbps) in Table 23 of 73 Gbps and 6 Gbps Basic to '6.144 Gbps'. • Updated the Data Rates (Gbps) in Table 23 of 73 Gbps and 6 Gbps Basic to '6.144 Gbps'. • Updated the Data Rates (Gbps) in Table 23 of 73 Gbps and 6 Gbps Basic to '6.144 Gbps'. • Updated the grit configuration is an advanced feature. Contact Altera for support of the feature. December 2012 2012.12.28 • • Updated the GPIO counts for the MBGA packages. • Updated the writical migration table for vertical migration of the U484 packages. • Updated the WHGA packages and additional U484 packages for Cyclone V E A9, GX C9, and GT. •<			 Updated the HPS I/O counts for Cyclone V SE, SX, and ST devices.
Updated Embedded Memory Capacity and Distribution table for Cyclone V SE A4 and A6, SX C4 and C6, ST D6 devices.Removed 'Counter reconfiguration' from the PLL Features.Updated Low-Power Serial Transceivers by replacing 5 Gbps with 6.144 Gbps.Removed 'Distributed Memory' symbol.Updated the Capability in Table 22 of Backplane support to '6.144 Gbps'.Updated the Capability in Table 22 of Backplane support to '6.144 Gbps'.Updated the Data Rates (Gbps) in Table 23 of 3 Gbps and 6 Gbps Basic to '6.144 Gbps'.Updated the Data Rates (Gbps) in Table 23 of S Gbps and 6 Gbps Basic to '6.144 Gbps'.Updated the Data Rates (Gbps) in Table 23 of CPRI 4.1 to '6.144 Gbps'.Updated the Data Rates (Gbps) in Table 23 of CPRI 4.1 to '6.144 Gbps'.Updated the Data Rates (Gbps) in Table 23 of CPRI 4.1 to '6.144 Gbps'.Updated the GPIO counts for the MBGA packages.Updated the GPIO counts for the MBGA packages.Updated the GPIO counts for the MBGA packages.Updated the GPIO counts for the U484 package of the Cyclone V E A9, GX C9, and GTD devices.November 20122012.11.19Added ordering code for five-transceiver devices for Cyclone V E GX, and GT.Added ordering code for five-transceiver devices for Cyclone V GT and ST.Updated diformation on maximum transceiver controller.Removed DDR3U support.Updated diformation on maximum transceiver channel usage restrictions for PCI Gen2 and CPRI at 4.9152 Gbps transmit jitter compliance.Added ordering code for five-transceiver devices for Cyclone V GT and ST.Updated the pate.Updated the Stabe down maximum transceiver channel usage restrictions for PC			
SE A4 and A6, SX C4 and C6, ST D6 devices. Removed 'Counter reconfiguration' from the PLL Features. Updated Low-Power Serial Transceivers by replacing 5 Gbps with 6.144 Gbps. Removed 'Distributed Memory' symbol. Updated Capability in Table 22 of Backplane support to '6.144 Gbps'. Updated Capability in Table 22 of Ring oscillator transmit PLLs with 6.144 Gbps. Updated the D2R states (Gbps) in Table 23 for 5 Gbps to '6 Gbps'. Updated the D2R states (Gbps) in Table 23 of 3 Gbps and 6 Gbps Basic to '6.144 Gbps'. Updated the D2R states (Gbps) in Table 23 of 3 Gbps and 6 Gbps Basic to '6.144 Gbps'. Updated the tota Rates (Gbps) in Table 23 of 3 Gbps and 6 Gbps Basic to '6.144 Gbps'. Updated the 20 and transceiver counts for the MBGA packages. Updated the GPIO counts for the MBGA packages. Updated the QPIO counts for the MBGA packages. Updated the QPIO counts for the MBGA packages of the Cyclone V E A9, GX C9, and GT D9 devices. Updated the vertical migration table for vertical migration of the U484 packages. Updated the WLAB supported programmable widths at 32 bits depth. November 2012 2012.11.19 Added ordering code for five-transceiver devices for Cyclone V E GX, and GT. Updated the vertical migration table to add MBGA packages. Added ordering code for five-transceiver devices for Cyclone V E GX, and GT. <td< td=""><td></td><td></td><td></td></td<>			
•Updated Low-Power Serial Transceivers by replacing 5 Gbps with 6.144 Gbps.•Removed 'Distributed Memory' symbol.•Updated the Capability in Table 22 of Rackplane support to '6.144 Gbps'.•Updated Capability in Table 22 of Ring oscillator transmit PLLs with 6.144 Gbps.•Updated the PCS Support in Table 23 from 5 Gbps to '6 Gbps'.•Updated the Data Rates (Gbps) in Table 23 of CPRI 4.1 to '6.144 Gbps'.•Updated the Data Rates (Gbps) in Table 23 of CPRI 4.1 to '6.144 Gbps'.•Updated the pin counts for the MBGA packages.•Updated the GPIO counts for the MBGA packages.•Updated the GPIO counts for the U484 package of the Cyclone V E A9, GX C9, and GT D9 devices.•Updated the WHAB supported programmable widths at 32 bits depth.November 20122012.11.192012.11.19Added new MBGA packages and additional U484 packages for Cyclone V E A9, GX C9, and GT D9 devices.•Updated the vertical migration table for vertical migration of the U484 packages.•Updated the wertical migration table for vertical migration of the U484 packages.•Updated the vertical migration table to add MBGA packages for Cyclone V E GX, and GT.•Added orewing code for five-transceiver devices for Cyclone V GT and ST.•Updated the vertical migration table to add MBGA packages.•Updated the vertical migration of HPS memory controller.•Removed DDR3U support.•Updated the orther on add maximum transceiver channel usage restrictions for PCI Gen2 and CPRI at 4.9152 Gbps transmit jitter complian			
6.144 Gbps. Removed 'Distributed Memory' symbol. Updated the Capability in Table 22 of Backplane support to '6.144 Gbps'. Updated the CApability in Table 22 of Ring oscillator transmit PLLs with 6.144 Gbps. Updated the PCS Support in Table 23 of 3 Gbps and 6 Gbps Basic to '6.144 Gbps'. Updated the Data Rates (Gbps) in Table 23 of CPRI 4.1 to '6.144 Gbps'. Updated the Data Rates (Gbps) in Table 23 of CPRI 4.1 to '6.144 Gbps'. Updated the Data Rates (Gbps) in Table 23 of CPRI 4.1 to '6.144 Gbps'. Clarified that partial reconfiguration is an advanced feature. Contact Altera for support of the feature. December 2012 2012.12.28 Updated the GPIO counts for the MBGA packages. Updated the GPIO counts for the VBBA packages. Updated the GPIO counts for the U484 package of the Cyclone V E A9, GX C9, and GTD Vpdated the Vertical migration table for vertical migration of the U484 packages. Updated the wertical migration table for vertical migration of the U484 packages. Updated the Vertical migration table to add MBGA packages. Vpdated the OPRO vertical migration table to add MBGA packages. Updated the Vertical migration table to add MBGA packages. Updated the vertical migration table to add MBGA packages. Vpdated the OPRO vertical migration table to add MBGA packages. Added ordering code for five-transceiver de			-
•Updated the Capability in Table 22 of Backplane support to '6.144 Gbps'. • • Updated Capability in Table 22 of Ring oscillator transmit PLLs with 6.144 Gbps. • • Updated the PCS Support in Table 23 from 5 Gbps to '6 Gbps'. • Updated the Data Rates (Gbps) in Table 23 of 3 Gbps and 6 Gbps Basic to '6.144 Gbps'. • Updated the Data Rates (Gbps) in Table 23 of CPRI 4.1 to '6.144 Gbps'. • Updated the Data Rates (Gbps) in Table 23 of CPRI 4.1 to '6.144 Gbps'. • Updated the Data Rates (Gbps) in Table 23 of CPRI 4.1 to '6.144 Gbps'. • Updated the Data Rates (Gbps) in Table 23 of CPRI 4.1 to '6.144 Gbps'. 			
Updated Capability in Table 22 of Ring oscillator transmit PLLs with 6.144 Gbps.Updated the PCS Support in Table 23 from 5 Gbps to '6 Gbps'.Updated the Data Rates (Gbps) in Table 23 of 3 Gbps and 6 Gbps Basic to '6.144 Gbps'.Updated the Data Rates (Gbps) in Table 23 of CPRI 4.1 to '6.144 Gbps'.Clarified that partial reconfiguration is an advanced feature. Contact Altera for support of the feature.December 20122012.12.28Updated the GPIO counts for the MBGA packages.Updated the GPIO counts for the U484 package of the Cyclone V E A9, GX 			Removed 'Distributed Memory' symbol.
6.144 Gbps. Updated the PCS Support in Table 23 of 3 Gbps and 6 Gbps Basic to '6.144 Gbps'. Updated the Data Rates (Gbps) in Table 23 of 2 GPRI 4.1 to '6.144 Gbps'. Clarified that partial reconfiguration is an advanced feature. Contact Altera for support of the feature. December 2012 2012.12.28 Updated the GPIO counts for the MBGA packages. Updated the GPIO counts for the U484 package of the Cyclone V E A9, GX C9, and GT D9 devices. Updated the vertical migration table for vertical migration of the U484 packages. Updated the wertical migration table for vertical migration of the U484 packages. Updated the WLAB supported programmable widths at 32 bits depth. November 2012 2012.11.19 Added new MBGA packages and additional U484 packages for Cyclone V E GX, and GT. Updated the vertical migration table to add MBGA packages. Updated the vertical migration table to add MBGA packages. Updated the vertical migration table to add MBGA packages. Updated the vertical migration table to add MBGA packages. Updated the vertical migration table to add MBGA packages. Updated the vertical migration table to add MBGA packages. Updated the vertical migration table to add MBGA packages. Updated the vertical migration table to add MBGA packages. Added performance information.			
• Updated the Data Rates (Gbps) in Table 23 of 3 Gbps and 6 Gbps Basic to '6.144 Gbps'. • Updated the Data Rates (Gbps) in Table 23 of CPRI 4.1 to '6.144 Gbps'. • Updated the Data Rates (Gbps) in Table 23 of CPRI 4.1 to '6.144 Gbps'. • Updated the Data Rates (Gbps) in Table 23 of CPRI 4.1 to '6.144 Gbps'. • Updated the partial reconfiguration is an advanced feature. Contact Altera for support of the feature. December 2012 2012.12.28 • Updated the GPIO contrs for the MBGA packages. • Updated the GPIO contrs for the U484 package of the Cyclone V E A9, GX C9, and GT D9 devices. • Updated the vertical migration table for vertical migration of the U484 packages. • Updated the MLAB supported programmable widths at 32 bits depth. November 2012 2012.11.19 • Added new MBGA packages and additional U484 packages for Cyclone V E GX, and GT. • Updated the vertical migration table to add MBGA packages. • Updated the vertical migration table to add MBGA packages. • Updated the vertical migration table to add MBGA packages. • Updated the vertical migration table to add MBGA packages. • Updated the vertical migration table to add MBGA packages. • Updated the vertical migration table to add MBGA packages. • Updated the vertical migration table to add MBGA packages. • Updated The VEI S speed grade information.			
'6.144 Gbps'. Updated the Data Rates (Gbps) in Table 23 of CPRI 4.1 to '6.144 Gbps'. Clarified that partial reconfiguration is an advanced feature. Contact Altera for support of the feature. December 2012 2012.12.28 Updated the GPIO and transceiver counts for the MBGA packages. Updated the GPIO counts for the U484 package of the Cyclone V E A9, GX C9, and GT D9 devices. Updated the WIAB supported programmable widths at 32 bits depth. November 2012 2012.11.19 Added new MBGA packages and additional U484 packages for Cyclone V E GX, and GT. Added ordering code for five-transceiver devices for Cyclone V GT and ST. Updated the vertical migration table to add MBGA packages. Added ordering code for five-transceiver devices for Cyclone V GT and ST. Updated Cyclone V ST speed grade information. Added performance information for HPS memory controller. Removed DDR3U support. Updated template. July 2012 2.1 Added support for PCIE Gen2 x4 lane configuration (PCIe-compatible) June 2012 2.0 Restructured the document. Added table 1, Table 3, Table 16, Table 19, and Table 20. Updated the "Embedded Memory Capacity" and "Embedded Memory Configurations" sections. Added table 1, Table 3, Table 16, Table 7, Ta			
• Clarified that partial reconfiguration is an advanced feature. Contact Altera for support of the feature. December 2012 2012.12.28 • Updated the pin counts for the MBGA packages. • Updated the GPIO counts for the U484 package of the Cyclone V E A9, GX C9, and GT D9 devices. • Updated the vertical migration table for vertical migration of the U484 packages. November 2012 2012.11.19 • Added new MBGA packages and additional U484 packages for Cyclone V E GX, and GT. November 2012 2012.11.19 • Added ordering code for five-transceiver devices for Cyclone V GT and ST. • Updated the vertical migration table to add MBGA packages. • Updated the vertical migration table to add MBGA packages. • Added ordering code for five-transceiver devices for Cyclone V GT and ST. • Updated the vertical migration table to add MBGA packages. • Added information for HPS memory controller. • Removed DDR3U support. • Updated Cyclone V ST speed grade information. • Added note on the differences between GPIO reported in Overview with User I/O numbers shown in the Quartus II software. • Updated template. July 2012 2.1 Added support for PCIE Gen2 x4 lane configuration (PCIe-compatible) June 2012 2.0 • Restructured the document. • Added Table 1, Table 3, Table 16, Table 19, and Table 20. Updated Table 2, Table 4, Table 5, Table 6, Table 7, Table 8, Table 9, Table 9, Table 9, Table 9, Table 9, Tab			'6.144 Gbps'.
for support of the feature. December 2012 2012.12.28 Updated the pin counts for the MBGA packages. Updated the GPIO and transceiver counts for the MBGA packages. Updated the GPIO counts for the U484 package of the Cyclone V E A9, GX C9, and GT D9 devices. Updated the vertical migration table for vertical migration of the U484 packages. Updated the vertical migration table for vertical migration of the U484 packages. November 2012 2012.11.19 Added new MBGA packages and additional U484 packages for Cyclone V E GX, and GT. Added ordering code for five-transceiver devices for Cyclone V GT and ST. Updated the vertical migration table to add MBGA packages. Added ordering code for five-transceiver channel usage restrictions for PCI Gen2 and CPRI at 4.9152 Gbps transmit jitter compliance. Added information on maximum transceiver channel usage restrictions for PCI Gen2 and CPRI at 4.9152 Gbps transmit jitter compliance. July 2012 2.1 Added support for PCIE Gen2 x4 lane configuration (PCIe-compatible) June 2012 2.0 Restructured the document. Added the "Embedded Memory Capacity" and "Embedded Memory Configurations" sections. Added the "Embedded Memory Capacity" and "Embedded Memory Configurations" sections. June 2012 2.0 Restructured the document. Added the "Embedded Memory Capacity" and "Embedded Memory Configurations" sections. June 2012 2.0 Restructured the			
• Updated the GPIO and transceiver counts for the MBGA packages. • Updated the GPIO counts for the U484 package of the Cyclone V E A9, GX C9, and GT D9 devices. • Updated the vertical migration table for vertical migration of the U484 packages. • Updated the MLAB supported programmable widths at 32 bits depth.November 20122012.11.19• Added new MBGA packages and additional U484 packages for Cyclone V E GX, and GT. • Added ordering code for five-transceiver devices for Cyclone V GT and ST. • Updated the vertical migration table to add MBGA packages. • Added performance information for HPS memory controller. • Removed DDR3U support. • Updated Cyclone V ST speed grade information. • Added information on maximum transceiver channel usage restrictions for PCI Gen2 and CPRI at 4.9152 Gbps transmit jitter compliance. • Added note on the differences between GPIO reported in Overview with User I/O numbers shown in the Quartus II software. • Updated template.July 20122.1Added support for PCIE Gen2 x4 lane configuration (PCIe-compatible)June 20122.0• Restructured the document. • Added the "Embedded Memory Capacity" and "Embedded Memory Configurations" sections. 			
Updated the GPIO counts for the U484 package of the Cyclone V E A9, GX C9, and GT D9 devices.Updated the vertical migration table for vertical migration of the U484 packages.Updated the WLAB supported programmable widths at 32 bits depth.November 20122012.11.19Added new MBGA packages and additional U484 packages for Cyclone V E GX, and GT.Added ordering code for five-transceiver devices for Cyclone V GT and ST.Updated the vertical migration table to add MBGA packages.Added ordering code for five-transceiver devices for Cyclone V GT and ST.Updated the vertical migration table to add MBGA packages.Added performance information for HPS memory controller.Removed DDR3U support.Updated Cyclone V ST speed grade information.Added information on maximum transceiver channel usage restrictions for PCI Gen2 and CPRI at 4.9152 Gbps transmit jitter compliance.July 20122.1Added support for PCIE Gen2 x4 lane configuration (PCIe-compatible)June 20122.0Restructured the document.Added Table 1, Table 3, Table 16, Table 19, and Table 20.Updated Table 2, Table 4, Table 5, Table 6, Table 7, Table 8, Table 9, Table	December 2012	2012.12.28	Updated the pin counts for the MBGA packages.
C9, and GT D9 devices.Updated the vertical migration table for vertical migration of the U484 packages.Updated the MLAB supported programmable widths at 32 bits depth.November 20122012.11.19Added new MBGA packages and additional U484 packages for Cyclone V E GX, and GT.Added ordering code for five-transceiver devices for Cyclone V GT and ST.Updated the vertical migration table to add MBGA packages.Added performance information for HPS memory controller.Removed DDR3U support.Updated Cyclone V ST speed grade information.Added information on maximum transceiver channel usage restrictions for PCI Gen2 and CPRI at 4.9152 Gbps transmit jitter compliance.Added note on the differences between GPIO reported in Overview with User I/O numbers shown in the Quartus II software.July 20122.1Added support for PCIE Gen2 x4 lane configuration (PCIe-compatible)June 20122.0Restructured the document.Added Table 1, Table 3, Table 16, Table 19, and Table 20.Updated Table 2, Table 4, Table 5, Table 6, Table 7, Table 8, Table 9, Table			
packages.Updated the MLAB supported programmable widths at 32 bits depth.November 20122012.11.19Added new MBGA packages and additional U484 packages for Cyclone V E GX, and GT.Added ordering code for five-transceiver devices for Cyclone V GT and ST.Updated the vertical migration table to add MBGA packages.Added performance information for HPS memory controller.Removed DDR3U support.Updated Cyclone V ST speed grade information.Added information on maximum transceiver channel usage restrictions for PCI Gen2 and CPRI at 4.9152 Gbps transmit jitter compliance.Added note on the differences between GPIO reported in Overview with User I/O numbers shown in the Quartus II software.July 20122.1Added support for PCIE Gen2 x4 lane configuration (PCIe-compatible)June 20122.0Restructured the document.Added the "Embedded Memory Copacity" and "Embedded Memory Configurations" sections.Added Table 1, Table 3, Table 16, Table 19, and Table 20.Updated Table 2, Table 4, Table 5, Table 6, Table 7, Table 8, Table 9, Table			C9, and GT D9 devices.
November 2012 2012.11.19 Added new MBGA packages and additional U484 packages for Cyclone V E GX, and GT. Added ordering code for five-transceiver devices for Cyclone V GT and ST. Updated the vertical migration table to add MBGA packages. Added performance information for HPS memory controller. Removed DDR3U support. Updated Cyclone V ST speed grade information. Added note on the differences between GPIO reported in Overview with User I/O numbers shown in the Quartus II software. Updated template. July 2012 Added support for PCIe Gen2 x4 lane configuration (PCIe-compatible) Restructured the document. Added the "Embedded Memory Capacity" and "Embedded Memory Configurations" sections. Added Table 1, Table 3, Table 16, Table 19, and Table 20. Updated Table 2, Table 4, Table 5, Table 6, Table 7, Table 8, Table 9, Table 			
GX, and GT. Added ordering code for five-transceiver devices for Cyclone V GT and ST. Updated the vertical migration table to add MBGA packages. Added performance information for HPS memory controller. Removed DDR3U support. Updated Cyclone V ST speed grade information. Added information on maximum transceiver channel usage restrictions for PCI Gen2 and CPRI at 4.9152 Gbps transmit jitter compliance. Added note on the differences between GPIO reported in Overview with User I/O numbers shown in the Quartus II software. Updated template. July 2012 2.1 Added support for PCIE Gen2 x4 lane configuration (PCIe-compatible) June 2012 2.0 Restructured the document. Added the "Embedded Memory Capacity" and "Embedded Memory Configurations" sections. Added Table 1, Table 3, Table 16, Table 19, and Table 20. Updated Table 2, Table 4, Table 5, Table 6, Table 7, Table 8, Table 9, Table			Updated the MLAB supported programmable widths at 32 bits depth.
 Updated the vertical migration table to add MBGA packages. Added performance information for HPS memory controller. Removed DDR3U support. Updated Cyclone V ST speed grade information. Added information on maximum transceiver channel usage restrictions for PCI Gen2 and CPRI at 4.9152 Gbps transmit jitter compliance. Added note on the differences between GPIO reported in Overview with User I/O numbers shown in the Quartus II software. Updated template. July 2012 2.1 Added support for PCIe Gen2 x4 lane configuration (PCIe-compatible) June 2012 Restructured the document. Added the "Embedded Memory Capacity" and "Embedded Memory Configurations" sections. Added Table 1, Table 3, Table 16, Table 19, and Table 20. Updated Table 2, Table 4, Table 5, Table 6, Table 7, Table 8, Table 9, Table 	November 2012	2012.11.19	 Added new MBGA packages and additional U484 packages for Cyclone V E, GX, and GT.
 Added performance information for HPS memory controller. Removed DDR3U support. Updated Cyclone V ST speed grade information. Added information on maximum transceiver channel usage restrictions for PCI Gen2 and CPRI at 4.9152 Gbps transmit jitter compliance. Added note on the differences between GPIO reported in Overview with User I/O numbers shown in the Quartus II software. Updated template. July 2012 2.1 Added support for PCIe Gen2 x4 lane configuration (PCIe-compatible) June 2012 Restructured the document. Added the "Embedded Memory Capacity" and "Embedded Memory Configurations" sections. Added Table 1, Table 3, Table 16, Table 19, and Table 20. Updated Table 2, Table 4, Table 5, Table 6, Table 7, Table 8, Table 9, Table 			• Added ordering code for five-transceiver devices for Cyclone V GT and ST.
 Removed DDR3U support. Updated Cyclone V ST speed grade information. Added information on maximum transceiver channel usage restrictions for PCI Gen2 and CPRI at 4.9152 Gbps transmit jitter compliance. Added note on the differences between GPIO reported in Overview with User I/O numbers shown in the Quartus II software. Updated template. July 2012 2.1 Added support for PCIe Gen2 x4 lane configuration (PCIe-compatible) June 2012 Restructured the document. Added the "Embedded Memory Capacity" and "Embedded Memory Configurations" sections. Added Table 1, Table 3, Table 16, Table 19, and Table 20. Updated Table 2, Table 4, Table 5, Table 6, Table 7, Table 8, Table 9, Table 			 Updated the vertical migration table to add MBGA packages.
 Updated Cyclone V ST speed grade information. Added information on maximum transceiver channel usage restrictions for PCI Gen2 and CPRI at 4.9152 Gbps transmit jitter compliance. Added note on the differences between GPIO reported in Overview with User I/O numbers shown in the Quartus II software. Updated template. July 2012 2.1 Added support for PCIe Gen2 x4 lane configuration (PCIe-compatible) June 2012 2.0 Restructured the document. Added the "Embedded Memory Capacity" and "Embedded Memory Configurations" sections. Added Table 1, Table 3, Table 16, Table 19, and Table 20. Updated Table 2, Table 4, Table 5, Table 6, Table 7, Table 8, Table 9, Table 			 Added performance information for HPS memory controller.
 Added information on maximum transceiver channel usage restrictions for PCI Gen2 and CPRI at 4.9152 Gbps transmit jitter compliance. Added note on the differences between GPIO reported in Overview with User I/O numbers shown in the Quartus II software. Updated template. July 2012 2.1 Added support for PCIe Gen2 x4 lane configuration (PCIe-compatible) June 2012 2.0 Restructured the document. Added the "Embedded Memory Capacity" and "Embedded Memory Configurations" sections. Added Table 1, Table 3, Table 16, Table 19, and Table 20. Updated Table 2, Table 4, Table 5, Table 6, Table 7, Table 8, Table 9, Table 			
PCI Gen2 and CPRI at 4.9152 Gbps transmit jitter compliance. Added note on the differences between GPIO reported in Overview with User I/O numbers shown in the Quartus II software. Updated template. July 2012 2.1 Added support for PCIe Gen2 x4 lane configuration (PCIe-compatible) June 2012 2.0 Restructured the document. Added the "Embedded Memory Capacity" and "Embedded Memory Configurations" sections. Added Table 1, Table 3, Table 16, Table 19, and Table 20. Updated Table 2, Table 4, Table 5, Table 6, Table 7, Table 8, Table 9, Table			
User I/O numbers shown in the Quartus II software. Updated template. July 2012 2.1 Added support for PCIe Gen2 x4 lane configuration (PCIe-compatible) June 2012 0 Restructured the document. Added the "Embedded Memory Capacity" and "Embedded Memory Configurations" sections. Added Table 1, Table 3, Table 16, Table 19, and Table 20. Updated Table 2, Table 4, Table 5, Table 6, Table 7, Table 8, Table 9, Table			PCI Gen2 and CPRI at 4.9152 Gbps transmit jitter compliance.
July 2012 2.1 Added support for PCIe Gen2 x4 lane configuration (PCIe-compatible) June 2012 2.0 • Restructured the document. • Added the "Embedded Memory Capacity" and "Embedded Memory Configurations" sections. • Added Table 1, Table 3, Table 16, Table 19, and Table 20. • Updated Table 2, Table 4, Table 5, Table 6, Table 7, Table 8, Table 9, Table			
June 2012 2.0 • Restructured the document. • Added the "Embedded Memory Capacity" and "Embedded Memory Configurations" sections. • Added Table 1, Table 3, Table 16, Table 19, and Table 20. • Updated Table 2, Table 4, Table 5, Table 6, Table 7, Table 8, Table 9, Table			•
 Added the "Embedded Memory Capacity" and "Embedded Memory Configurations" sections. Added Table 1, Table 3, Table 16, Table 19, and Table 20. Updated Table 2, Table 4, Table 5, Table 6, Table 7, Table 8, Table 9, Table 	July 2012	2.1	Added support for PCIe Gen2 x4 lane configuration (PCIe-compatible)
 Configurations" sections. Added Table 1, Table 3, Table 16, Table 19, and Table 20. Updated Table 2, Table 4, Table 5, Table 6, Table 7, Table 8, Table 9, Table 	June 2012	2.0	
 Added Table 1, Table 3, Table 16, Table 19, and Table 20. Updated Table 2, Table 4, Table 5, Table 6, Table 7, Table 8, Table 9, Table 			
Updated Table 2, Table 4, Table 5, Table 6, Table 7, Table 8, Table 9, Table			