
Intel - 5CGTFD7D5F27I7N Datasheet





Welcome to <u>E-XFL.COM</u>

Understanding <u>Embedded - FPGAs (Field</u> <u>Programmable Gate Array)</u>

Embedded - FPGAs, or Field Programmable Gate Arrays, are advanced integrated circuits that offer unparalleled flexibility and performance for digital systems. Unlike traditional fixed-function logic devices, FPGAs can be programmed and reprogrammed to execute a wide array of logical operations, enabling customized functionality tailored to specific applications. This reprogrammability allows developers to iterate designs quickly and implement complex functions without the need for custom hardware.

Applications of Embedded - FPGAs

The versatility of Embedded - FPGAs makes them indispensable in numerous fields. In telecommunications.

Details

Detailo	
Product Status	Active
Number of LABs/CLBs	56480
Number of Logic Elements/Cells	149500
Total RAM Bits	7880704
Number of I/O	336
Number of Gates	-
Voltage - Supply	1.07V ~ 1.13V
Mounting Type	Surface Mount
Operating Temperature	-40°C ~ 100°C (TJ)
Package / Case	672-BGA
Supplier Device Package	672-FBGA (27x27)
Purchase URL	https://www.e-xfl.com/product-detail/intel/5cgtfd7d5f27i7n

Email: info@E-XFL.COM

Address: Room A, 16/F, Full Win Commercial Centre, 573 Nathan Road, Mongkok, Hong Kong



Cyclone V Device Overview

The Cyclone[®] V devices are designed to simultaneously accommodate the shrinking power consumption, cost, and time-to-market requirements; and the increasing bandwidth requirements for high-volume and cost-sensitive applications.

Enhanced with integrated transceivers and hard memory controllers, the Cyclone V devices are suitable for applications in the industrial, wireless and wireline, military, and automotive markets.

Related Information

Cyclone V Device Handbook: Known Issues Lists the planned updates to the Cyclone V Device Handbook chapters.

Key Advantages of Cyclone V Devices

Table 1. Key Advantages of the Cyclone V Device Family

Advantage	Supporting Feature
Lower power consumption	 Built on TSMC's 28 nm low-power (28LP) process technology and includes an abundance of hard intellectual property (IP) blocks Up to 40% lower power consumption than the previous generation device
Improved logic integration and differentiation capabilities	 8-input adaptive logic module (ALM) Up to 13.59 megabits (Mb) of embedded memory Variable-precision digital signal processing (DSP) blocks
Increased bandwidth capacity	3.125 gigabits per second (Gbps) and 6.144 Gbps transceiversHard memory controllers
Hard processor system (HPS) with integrated Arm* Cortex*-A9 MPCore* processor	 Tight integration of a dual-core Arm Cortex-A9 MPCore processor, hard IP, and an FPGA in a single Cyclone V system-on-a-chip (SoC) Supports over 128 Gbps peak bandwidth with integrated data coherency between the processor and the FPGA fabric
Lowest system cost	 Requires only two core voltages to operate Available in low-cost wirebond packaging Includes innovative features such as Configuration via Protocol (CvP) and partial reconfiguration

Intel Corporation. All rights reserved. Intel, the Intel logo, Altera, Arria, Cyclone, Enpirion, MAX, Nios, Quartus and Stratix words and logos are trademarks of Intel Corporation or its subsidiaries in the U.S. and/or other countries. Intel warrants performance of its FPGA and semiconductor products to current specifications in accordance with Intel's standard warranty, but reserves the right to make changes to any products and services at any time without notice. Intel assumes no responsibility or liability arising out of the application or use of any information, product, or service described herein except as expressly agreed to in writing by Intel. Intel customers are advised to obtain the latest version of device specifications before relying on any published information and before placing orders for products or services.





Summary of Cyclone V Features

Table 2. Summary of Features for Cyclone V Devices

Feature		Description						
Technology	TSMC's 28-nm low-p1.1 V core voltage							
Packaging	 Multiple device densi different device dens 	Wirebond low-halogen packages Multiple device densities with compatible package footprints for seamless migration between different device densities RoHS-compliant and leaded ⁽¹⁾ options						
High-performance FPGA fabric	Enhanced 8-input ALM with four registers							
Internal memory blocks	 Memory logic array b 							
Embedded Hard IP blocks	Variable-precision DSP	 Native support for up to three signal processing precision levels (three 9 x 9, two 18 x 18, or one 27 x 27 multiplier) in the same variable-precision DSP block 64-bit accumulator and cascade Embedded internal coefficient memory Preadder/subtractor for improved efficiency 						
	Memory controller	DDR3, DDR2, and LPDDR2 with 16 and 32 bit ECC support						
	Embedded transceiver I/OPCI Express* (PCIe*) Gen2 and Gen1 (x1, x2, or x4) hard IP with multifunction support, endpoint, and root port							
Clock networks	, , , ,	l clock network d peripheral clock networks are not used can be powered down to reduce dynamic power						
Phase-locked loops (PLLs)	 Precision clock synth Integer mode and fra	esis, clock delay compensation, and zero delay buffering (ZDB) actional mode						
FPGA General-purpose I/Os (GPIOs)	400 MHz/800 Mbps eOn-chip termination	cond (Mbps) LVDS receiver and 840 Mbps LVDS transmitter external memory interface (OCT) p to 16 mA drive strength						
Low-power high-speed serial interface	Transmit pre-emphase	ibps integrated transceiver speed sis and receiver equalization nfiguration of individual channels						
HPS (Cyclone V SE, SX, and ST devices only)	 Single or dual-core Arm Cortex-A9 MPCore processor-up to 925 MHz maximum frequency with support for symmetric and asymmetric multiprocessing Interface peripherals—10/100/1000 Ethernet media access control (EMAC), USB 2.0 On-The-GO (OTG) controller, quad serial peripheral interface (QSPI) flash controller, NAND flash controller, Secure Digital/MultiMediaCard (SD/MMC) controller, UART, controller area network (CAN), serial peripheral interface (SPI), I²C interface, and up to 85 HPS GPIO interfaces 							
	 System peripherals—general-purpose timers, watchdog timers, direct memory access (DMA) controller, FPGA configuration manager, and clock and reset managers 							
	On-chip RAM and boo	continued						

⁽¹⁾ Contact Intel for availability.



Feature	Description
	 HPS-FPGA bridges—include the FPGA-to-HPS, HPS-to-FPGA, and lightweight HPS-to-FPGA bridges that allow the FPGA fabric to issue transactions to slaves in the HPS, and vice versa FPGA-to-HPS SDRAM controller subsystem—provides a configurable interface to the multiport front end (MPFE) of the HPS SDRAM controller Arm CoreSight[™] JTAG debug access port, trace port, and on-chip trace storage
Configuration	 Tamper protection—comprehensive design protection to protect your valuable IP investments Enhanced advanced encryption standard (AES) design security features CvP Dynamic reconfiguration of the FPGA Active serial (AS) x1 and x4, passive serial (PS), JTAG, and fast passive parallel (FPP) x8 and x16 configuration options Internal scrubbing ⁽²⁾ Partial reconfiguration ⁽³⁾

Cyclone V Device Variants and Packages

Table 3. Device Variants for the Cyclone V Device Family

Variant	Description
Cyclone V E	Optimized for the lowest system cost and power requirement for a wide spectrum of general logic and DSP applications
Cyclone V GX	Optimized for the lowest cost and power requirement for 614 Mbps to 3.125 Gbps transceiver applications
Cyclone V GT	The FPGA industry's lowest cost and lowest power requirement for 6.144 Gbps transceiver applications
Cyclone V SE	SoC with integrated Arm-based HPS
Cyclone V SX	SoC with integrated Arm-based HPS and 3.125 Gbps transceivers
Cyclone V ST	SoC with integrated Arm-based HPS and 6.144 Gbps transceivers

Cyclone V E

This section provides the available options, maximum resource counts, and package plan for the Cyclone V E devices.

The information in this section is correct at the time of publication. For the latest information and to get more details, refer to the Product Selector Guide.

Related Information

Product Selector Guide

Provides the latest information about Intel products.

⁽²⁾ The SEU internal scrubbing feature is available for Cyclone V E, GX, SE, and SX devices with the "SC" suffix in the part number. For device availability and ordering, contact your local Intel sales representatives.

⁽³⁾ The partial reconfiguration feature is available for Cyclone V E, GX, SE, and SX devices with the "SC" suffix in the part number. For device availability and ordering, contact your local Intel[®] sales representatives.



Related Information

True LVDS Buffers in Devices, I/O Features in Cyclone V Devices Provides the number of LVDS channels in each device package.

Package Plan

Table 5. Package Plan for Cyclone V E Devices

Member Code	M383 (13 mm)	M484 (15 mm)	U324 (15 mm)	F256 (17 mm)	U484 (19 mm)	F484 (23 mm)	F672 (27 mm)	F896 (31 mm)
	GPIO							
A2	223	-	176	128	224	224	-	_
A4	223	-	176	128	224	224	-	_
A5	175	-	_	_	224	240	-	_
A7	-	240	_	_	240	240	336	480
A9	-	-	-	_	240	224	336	480

Cyclone V GX

This section provides the available options, maximum resource counts, and package plan for the Cyclone V GX devices.

The information in this section is correct at the time of publication. For the latest information and to get more details, refer to the *Product Selector Guide*.

Related Information

Product Selector Guide

Provides the latest information about Intel products.



Resource		Member Code						
		C3	C4	C5	C7	С9		
LVDS	Transmitter	52	84	84	120	140		
	Receiver	52	84	84	120	140		
PCIe Hard IP Blo	PCIe Hard IP Block		2	2	2	2		
Hard Memory Controller		1	2	2	2	2		

Related Information

True LVDS Buffers in Devices, I/O Features in Cyclone V Devices Provides the number of LVDS channels in each device package.

Package Plan

Table 7. Package Plan for Cyclone V GX Devices

Member Code	M301 (11 mm)		M383 (13 mm)		M484 (15 mm)		U324 (15 mm)		U484 (19 mm)	
	GPIO	XCVR								
C3	_	_	_	_	_	_	144	3	208	3
C4	129	4	175	6	-	_	_	-	224	6
C5	129	4	175	6	_	_	_	_	224	6
C7	—	—	—	—	240	3	—		240	6
C9	_	_	_	_	_	_	_		240	5

Member Code	F484 (23 mm)		F672 (27 mm)		F896 (31 mm)		F1152 (35 mm)	
	GPIO	XCVR	GPIO	XCVR	GPIO	XCVR	GPIO	XCVR
C3	208	3	_	_	_	_	_	-
C4	240	6	336	6	_	_	_	-
C5	240	6	336	6	_	_	_	-
C7	240	6	336	9	480	9	_	-
C9	224	6	336	9	480	12	560	12

Cyclone V GT

This section provides the available options, maximum resource counts, and package plan for the Cyclone V GT devices.

The information in this section is correct at the time of publication. For the latest information and to get more details, refer to the *Product Selector Guide*.

Related Information

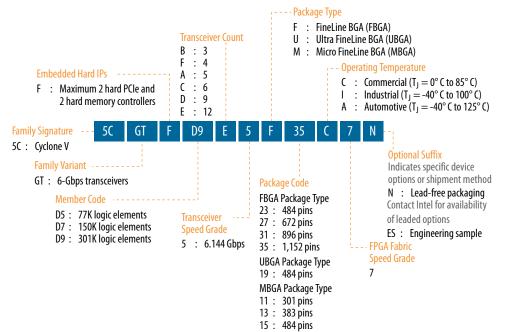
Product Selector Guide

Provides the latest information about Intel products.



Available Options

Figure 3. Sample Ordering Code and Available Options for Cyclone V GT Devices



Maximum Resources

Table 8. Maximum Resource Counts for Cyclone V GT Devices

Resource			Member Code					
		D5	D7	D9				
Logic Elements (LE) (К)	77	150 301					
ALM		29,080	56,480	113,560				
Register		116,320	225,920	454,240				
Memory (Kb)	M10K	4,460	6,860	12,200				
	MLAB	424	836	1,717				
Variable-precision DS	P Block	150	156	342				
18 x 18 Multiplier		300	312	684				
PLL		6	7	8				
6 Gbps Transceiver		6	9	12				
GPIO ⁽⁵⁾		336	480	560				
LVDS	Transmitter	84	120	140				
				continued				

⁽⁵⁾ The number of GPIOs does not include transceiver I/Os. In the Intel Quartus Prime software, the number of user I/Os includes transceiver I/Os.



Resource		Member Code					
		D5	D7	D9			
	Receiver	84	120	140			
PCIe Hard IP Block		2	2	2			
Hard Memory Controller		2	2	2			

Related Information

True LVDS Buffers in Devices, I/O Features in Cyclone V Devices

Provides the number of LVDS channels in each device package.

Package Plan

Table 9.Package Plan for Cyclone V GT Devices

Transceiver counts shown are for transceiver ≤ 5 Gbps . 6 Gbps transceiver channel count support depends on the package and channel usage. For more information about the 6 Gbps transceiver channel count, refer to the *Cyclone V Device Handbook Volume 2: Transceivers*.

Member Code	M301 (11 mm)				M484 (15 mm)		U484 (19 mm)	
	GPIO	XCVR	GPIO	XCVR	GPIO	XCVR	GPIO	XCVR
D5	129	4	175	6	_	_	224	6
D7	_	_	_	_	240	3	240	6
D9	—	—	—	_	—		240	5

Member Code	F4 (23 i		F6 (27 i		F8 (31	96 mm)	F11 (35 i	
	GPIO	XCVR	GPIO	XCVR	GPIO	XCVR	GPIO	XCVR
D5	240	6	336	6	_	_	_	_
D7	240	6	336	9 (6)	480	9 (6)	—	—
D9	224	6	336	9 (6)	480	12 (7)	560	12 (7)

Related Information

6.144-Gbps Support Capability in Cyclone V GT Devices, Cyclone V Device Handbook Volume 2: Transceivers

Provides more information about 6 Gbps transceiver channel count.

⁽⁶⁾ If you require CPRI (at 6.144 Gbps) and PCIe Gen2 transmit jitter compliance, Intel recommends that you use only up to three full-duplex transceiver channels for CPRI, and up to six full-duplex channels for PCIe Gen2. The CMU channels are not considered full-duplex channels.

⁽⁷⁾ If you require CPRI (at 6.144 Gbps) and PCIe Gen2 transmit jitter compliance, Intel recommends that you use only up to three full-duplex transceiver channels for CPRI, and up to eight full-duplex channels for PCIe Gen2. The CMU channels are not considered full-duplex channels.



Maximum Resources

Table 10. Maximum Resource Counts for Cyclone V SE Devices

Res	ource		Ме	mber Code	
		A2	A4	A5	A6
Logic Elements (LE) (K)		25	40	85	110
ALM		9,430	15,880	32,070	41,910
Register		37,736	60,376	128,300	166,036
Memory (Kb)	M10K	1,400	2,700	3,970	5,570
	MLAB	138	231	480	621
Variable-precisio	Variable-precision DSP Block		84	87	112
18 x 18 Multiplier		72	168	174	224
FPGA PLL	FPGA PLL		5	6	6
HPS PLL		3	3	3	3
FPGA GPIO		145	145	288	288
HPS I/O		181	181	181	181
LVDS	Transmitter	32	32	72	72
	Receiver	37	37	72	72
FPGA Hard Memory Controller		1	1	1	1
HPS Hard Memory Controller		1	1	1	1
Arm Cortex-A9 M	IPCore Processor	Single- or dual- core	Single- or dual- core	Single- or dual-core	Single- or dual-core

Related Information

True LVDS Buffers in Devices, I/O Features in Cyclone V Devices Provides the number of LVDS channels in each device package.

Package Plan

Table 11.Package Plan for Cyclone V SE Devices

The HPS I/O counts are the number of I/Os in the HPS and does not correlate with the number of HPS-specific I/O pins in the FPGA. Each HPS-specific pin in the FPGA may be mapped to several HPS I/Os.

Member Code	U484 (19 mm)		U672 (23 mm)		F896 (31 mm)	
	FPGA GPIO	HPS I/O	FPGA GPIO	HPS I/O	FPGA GPIO	HPS I/O
A2	66	151	145	181	_	_
A4	66	151	145	181	_	_
A5	66	151	145	181	288	181
A6	66	151	145	181	288	181





Cyclone V SX

This section provides the available options, maximum resource counts, and package plan for the Cyclone V SX devices.

The information in this section is correct at the time of publication. For the latest information and to get more details, refer to the *Product Selector Guide*.

Related Information

Product Selector Guide

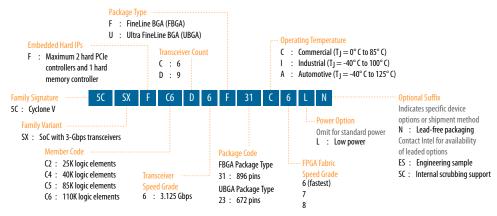
Provides the latest information about Intel products.

Available Options

Figure 5. Sample Ordering Code and Available Options for Cyclone V SX Devices

The SEU internal scrubbing feature is available for Cyclone V E, GX, SE, and SX devices with the "SC" suffix in the part number. For device availability and ordering, contact your local Intel sales representatives.

Cyclone V SE and SX low-power devices (L power option) offer 30% static power reduction for devices with 25K LE and 40K LE, and 20% static power reduction for devices with 85K LE and 110K LE.



Maximum Resources

Table 12. Maximum Resource Counts for Cyclone V SX Devices

Reso	urce		Member Code				
		C2	C4	C5	C6		
Logic Elements (LE)	(K)	25	40	85	110		
ALM		9,430	15,880	32,070	41,910		
Register		37,736	60,376	128,300	166,036		
Memory (Kb)	M10K	1,400	2,700	3,970	5,570		
	MLAB	138	231	480	621		
Variable-precision D	SP Block	36	84	87	112		
18 x 18 Multiplier		72	168	174	224		
FPGA PLL		5	5	6	6		
			•		continued.		



Resource		Member Code		
		D5	D6	
	Receiver	72	72	
PCIe Hard IP Block		2	2	
FPGA Hard Memory Controller		1	1	
HPS Hard Memory Controller		1	1	
Arm Cortex-A9 MPCore Processor		Dual-core	Dual-core	

Related Information

True LVDS Buffers in Devices, I/O Features in Cyclone V Devices

Provides the number of LVDS channels in each device package.

Package Plan

Table 15. Package Plan for Cyclone V ST Devices

- The HPS I/O counts are the number of I/Os in the HPS and does not correlate with the number of HPSspecific I/O pins in the FPGA. Each HPS-specific pin in the FPGA may be mapped to several HPS I/Os.
- Transceiver counts shown are for transceiver ≤5 Gbps . 6 Gbps transceiver channel count support depends on the package and channel usage. For more information about the 6 Gbps transceiver channel count, refer to the *Cyclone V Device Handbook Volume 2: Transceivers*.

Member Code	F896 (31 mm)			
	FPGA GPIO	HPS I/O	XCVR	
D5	288	181	9 (11)	
D6	288	181	9 (11)	

Related Information

6.144-Gbps Support Capability in Cyclone V GT Devices, Cyclone V Device Handbook Volume 2: Transceivers

Provides more information about 6 Gbps transceiver channel count.

⁽¹¹⁾ If you require CPRI (at 4.9152 Gbps) and PCIe Gen2 transmit jitter compliance, Intel recommends that you use only up to seven full-duplex transceiver channels for CPRI, and up to six full-duplex channels for PCIe Gen2. The CMU channels are not considered full-duplex channels.



	Member	M10K		MLAB		Total RAM Bit
Variant	Code	Block	RAM Bit (Kb)	Block	RAM Bit (Kb)	(Kb)
Cyclone V GT	D5	446	4,460	679	424	4,884
	D7	686	6,860	1338	836	7,696
	D9	1,220	12,200	2748	1,717	13,917
Cyclone V SE	A2	140	1,400	221	138	1,538
	A4	270	2,700	370	231	2,460
	A5	397	3,970	768	480	4,450
	A6	553	5,530	994	621	6,151
Cyclone V SX	C2	140	1,400	221	138	1,538
	C4	270	2,700	370	231	2,460
	C5	397	3,970	768	480	4,450
	C6	553	5,530	994	621	6,151
Cyclone V ST	D5	397	3,970	768	480	4,450
	D6	553	5,530	994	621	6,151

Embedded Memory Configurations

Table 19. Supported Embedded Memory Block Configurations for Cyclone V Devices

This table lists the maximum configurations supported for the embedded memory blocks. The information is applicable only to the single-port RAM and ROM modes.

Memory Block	Depth (bits)	Programmable Width
MLAB	32	x16, x18, or x20
M10K	256	x40 or x32
	512	x20 or x16
	1К	x10 or x8
	2К	x5 or x4
	4К	x2
	8К	×1

Clock Networks and PLL Clock Sources

550 MHz Cyclone V devices have 16 global clock networks capable of up to operation. The clock network architecture is based on Intel's global, quadrant, and peripheral clock structure. This clock structure is supported by dedicated clock input pins and fractional PLLs.

Note: To reduce power consumption, the Intel Quartus Prime software identifies all unused sections of the clock network and powers them down.



PLL Features

The PLLs in the Cyclone V devices support the following features:

- Frequency synthesis
- On-chip clock deskew
- Jitter attenuation
- Programmable output clock duty cycles
- PLL cascading
- Reference clock switchover
- Programmable bandwidth
- User-mode reconfiguration of PLLs
- Low power mode for each fractional PLL
- Dynamic phase shift
- Direct, source synchronous, zero delay buffer, external feedback, and LVDS compensation modes

Fractional PLL

In addition to integer PLLs, the Cyclone V devices use a fractional PLL architecture. The devices have up to eight PLLs, each with nine output counters. You can use the output counters to reduce PLL usage in two ways:

- Reduce the number of oscillators that are required on your board by using fractional PLLs
- Reduce the number of clock pins that are used in the device by synthesizing multiple clock frequencies from a single reference clock source

If you use the fractional PLL mode, you can use the PLLs for precision fractional-N frequency synthesis—removing the need for off-chip reference clock sources in your design.

The transceiver fractional PLLs that are not used by the transceiver I/Os can be used as general purpose fractional PLLs by the FPGA fabric.

FPGA General Purpose I/O

Cyclone V devices offer highly configurable GPIOs. The following list describes the features of the GPIOs:

- Programmable bus hold and weak pull-up
- LVDS output buffer with programmable differential output voltage (V_{\text{OD}}) and programmable pre-emphasis
- On-chip parallel termination (R_T OCT) for all I/O banks with OCT calibration to limit the termination impedance variation
- On-chip dynamic termination that has the ability to swap between series and parallel termination, depending on whether there is read or write on a common bus for signal integrity
- Easy timing closure support using the hard read FIFO in the input register path, and delay-locked loop (DLL) delay chain with fine and coarse architecture



PCS Features

The Cyclone V core logic connects to the PCS through an 8, 10, 16, 20, 32, or 40 bit interface, depending on the transceiver data rate and protocol. Cyclone V devices contain PCS hard IP to support PCIe Gen1 and Gen2, Gbps Ethernet (GbE), Serial RapidIO[®] (SRIO), and Common Public Radio Interface (CPRI).

Most of the standard and proprietary protocols from 614 Mbps to 6.144 Gbps are supported.

Table 23.	Transceiver PCS	Features for C	vclone V Devices
		i cutui co i ci c	

PCS Support	Data Rates (Gbps)	Transmitter Data Path Feature	Receiver Data Path Feature
3-Gbps and 6-Gbps Basic	0.614 to 6.144	 Phase compensation FIFO Byte serializer 8B/10B encoder Transmitter bit-slip 	 Word aligner Deskew FIFO Rate-match FIFO 8B/10B decoder Byte deserializer Byte ordering Receiver phase compensation FIFO
PCIe Gen1 (x1, x2, x4)	2.5 and 5.0	 Dedicated PCIe PHY IP core PIPE 2.0 interface to the core 	 Dedicated PCIe PHY IP core PIPE 2.0 interface to the core logic
PCIe Gen2 (x1, x2, x4) ⁽¹²⁾		logic	logic
GbE	1.25	 Custom PHY IP core with preset feature GbE transmitter synchronization state machine 	 Custom PHY IP core with preset feature GbE receiver synchronization state machine
XAUI (13)	3.125	Dedicated XAUI PHY IP core	Dedicated XAUI PHY IP core
HiGig	3.75	XAUI synchronization state machine for bonding four channels	XAUI synchronization state machine for realigning four channels
SRIO 1.3 and 2.1	1.25 to 3.125	 Custom PHY IP core with preset feature SRIO version 2.1-compliant x2 and x4 channel bonding 	 Custom PHY IP core with preset feature SRIO version 2.1-compliant x2 and x4 deskew state machine
SDI, SD/HD, and 3G-SDI	0.27 ⁽¹⁴⁾ , 1.485, and 2.97	Custom PHY IP core with preset feature	Custom PHY IP core with preset feature
JESD204A	0.3125 ⁽¹⁵⁾ to 3.125		
		•	continued

⁽¹²⁾ PCIe Gen2 is supported for Cyclone V GT and ST devices. The PCIe Gen2 x4 support is PCIe-compatible.

- ⁽¹³⁾ XAUI is supported through the soft PCS.
- $^{(14)}$ The 0.27-Gbps data rate is supported using oversampling user logic that you must implement in the FPGA fabric.
- ⁽¹⁵⁾ The 0.3125-Gbps data rate is supported using oversampling user logic that you must implement in the FPGA fabric.



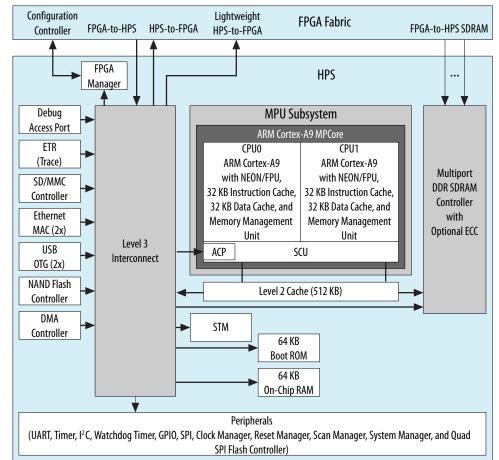


Figure 11. HPS with Dual-Core Arm Cortex-A9 MPCore Processor

System Peripherals and Debug Access Port

Each Ethernet MAC, USB OTG, NAND flash controller, and SD/MMC controller module has an integrated DMA controller. For modules without an integrated DMA controller, an additional DMA controller module provides up to eight channels of high-bandwidth data transfers. Peripherals that communicate off-chip are multiplexed with other peripherals at the HPS pin level. This allows you to choose which peripherals to interface with other devices on your PCB.

The debug access port provides interfaces to industry standard JTAG debug probes and supports Arm CoreSight debug and core traces to facilitate software development.



HPS-FPGA AXI Bridges

The HPS–FPGA bridges, which support the Advanced Microcontroller Bus Architecture (AMBA[®]) Advanced eXtensible Interface (AXI[™]) specifications, consist of the following bridges:

- FPGA-to-HPS AXI bridge—a high-performance bus supporting 32, 64, and 128 bit data widths that allows the FPGA fabric to issue transactions to slaves in the HPS.
- HPS-to-FPGA AXI bridge—a high-performance bus supporting 32, 64, and 128 bit data widths that allows the HPS to issue transactions to slaves in the FPGA fabric.
- Lightweight HPS-to-FPGA AXI bridge—a lower latency 32 bit width bus that allows the HPS to issue transactions to slaves in the FPGA fabric. This bridge is primarily used for control and status register (CSR) accesses to peripherals in the FPGA fabric.

The HPS-FPGA AXI bridges allow masters in the FPGA fabric to communicate with slaves in the HPS logic, and vice versa. For example, the HPS-to-FPGA AXI bridge allows you to share memories instantiated in the FPGA fabric with one or both microprocessors in the HPS, while the FPGA-to-HPS AXI bridge allows logic in the FPGA fabric to access the memory and peripherals in the HPS.

Each HPS–FPGA bridge also provides asynchronous clock crossing for data transferred between the FPGA fabric and the HPS.

HPS SDRAM Controller Subsystem

The HPS SDRAM controller subsystem contains a multiport SDRAM controller and DDR PHY that are shared between the FPGA fabric (through the FPGA-to-HPS SDRAM interface), the level 2 (L2) cache, and the level 3 (L3) system interconnect. The FPGA-to-HPS SDRAM interface supports AMBA AXI and Avalon[®] Memory-Mapped (Avalon-MM) interface standards, and provides up to six individual ports for access by masters implemented in the FPGA fabric.

To maximize memory performance, the SDRAM controller subsystem supports command and data reordering, deficit round-robin arbitration with aging, and high-priority bypass features. The SDRAM controller subsystem supports DDR2, DDR3, or LPDDR2 devices up to 4 Gb in density operating at up to 400 MHz (800 Mbps data rate).

FPGA Configuration and Processor Booting

The FPGA fabric and HPS in the SoC are powered independently. You can reduce the clock frequencies or gate the clocks to reduce dynamic power, or shut down the entire FPGA fabric to reduce total system power.

You can configure the FPGA fabric and boot the HPS independently, in any order, providing you with more design flexibility:

- You can boot the HPS independently. After the HPS is running, the HPS can fully or
 partially reconfigure the FPGA fabric at any time under software control. The HPS
 can also configure other FPGAs on the board through the FPGA configuration
 controller.
- You can power up both the HPS and the FPGA fabric together, configure the FPGA fabric first, and then boot the HPS from memory accessible to the FPGA fabric.



Power Management

Leveraging the FPGA architectural features, process technology advancements, and transceivers that are designed for power efficiency, the Cyclone V devices consume less power than previous generation Cyclone FPGAs:

- Total device core power consumption—less by up to 40%.
- Transceiver channel power consumption—less by up to 50%.

Additionally, Cyclone V devices contain several hard IP blocks that reduce logic resources and deliver substantial power savings of up to 25% less power than equivalent soft implementations.

Document Revision History for Cyclone V Device Overview

Document Version	Changes
2018.05.07	 Added the low power option ("L" suffix) for Cyclone V SE and Cyclone V SX devices in the Sample Ordering Code and Available Options diagrams. Rebranded as Intel.

Date	Version	Changes
December 2017	2017.12.18	Updated ALM resources for Cyclone V E, Cyclone V SE, Cyclone V SX, and Cyclone V ST devices.
June 2016	2016.06.10	Updated Cyclone V GT speed grade to -7 in Sample Ordering Code and Available Options for Cyclone V GT Devices diagram.
December 2015	2015.12.21	 Added descriptions to package plan tables for Cyclone V GT and ST devices. Changed instances of <i>Quartus II</i> to <i>Quartus Prime</i>.
June 2015	2015.06.12	 Replaced a note to partial reconfiguration feature. Note: The partial reconfiguration feature is available for Cyclone V E, GX, SE, and SX devices with the "SC" suffix in the part number. For device availability and ordering, contact your local Altera sales representatives. Updated logic elements (LE) (K) for the following devices: Cyclone V E A7: Updated from 149.5 to 150 Cyclone V GX C3: Updated from 149.7 to 150 Cyclone V GT D7: Updated from 149.5 to 150 Cyclone V GT D7: Updated from 149.5 to 150 Updated MLAB (Kb) in Maximum Resource Counts for Cyclone V GX Devices table as follows: Cyclone V GX C3: Updated from 291 to 182 Cyclone V GX C4: Updated from 678 to 424 Cyclone V GX C7: Updated from 1,338 to 836 Cyclone V GX C9: Updated from 1,717
	1	continued



Date	Version	Changes
		 Updated MLAB RAM Bit (Kb) in Embedded Memory Capacity and Distribution in Cyclone V Devices table as follows: Cyclone V GX C3: Updated from 181 to 182 Cyclone V GX C4: Updated from 295 to 424 Updated Total RAM Bit (Kb) in Embedded Memory Capacity and Distribution in Cyclone V Devices table as follows: Cyclone V GX C3: Updated from 1,531 to 1,532 Cyclone V GX C4: Updated from 2,795 to 2,924 Updated MLAB Block count in Embedded Memory Capacity and Distribution in Cyclone V Devices table as follows: Cyclone V GX C4: Updated from 2,795 to 2,924 Updated MLAB Block count in Embedded Memory Capacity and Distribution in Cyclone V Devices table as follows: Cyclone V GX C4: Updated from 472 to 678 Cyclone V GX C5: Updated from 679 to 678
March 2015	2015.03.31	 Added internal scrubbing feature under configuration in Summary of Features for Cyclone V Devices table. Added optional suffix "SC: Internal scrubbing support" to the following diagrams: Sample Ordering Code and Available Options for Cyclone V E Devices Sample Ordering Code and Available Options for Cyclone V GX Devices Sample Ordering Code and Available Options for Cyclone V SE Devices Sample Ordering Code and Available Options for Cyclone V SE Devices
January 2015	2015.01.23	 Updated Sample Ordering Code and Available Options for Cyclone V ST Devices figure because Cyclone V ST devices are only available in I temperature grade and -7 speed grade. Operating Temperature: Removed C and A temperature grades FPGA Fabric Speed Grade: Removed -6 and -8 speed grades Updated the transceiver specification for Cyclone V ST from 5 Gbps to 6.144 Gbps: Device Variants for the Cyclone V Device Family table Sample Ordering Code and Available Options for Cyclone V ST Devices figure Maximum Resource Counts for Cyclone V ST Devices Updated Maximum Resource Counts for Cyclone V GX Devices table for Cyclone V GX G3 devices. Logic elements (LE) (K): Updated from 35.7 to 35.5 Variable-precision DSP block: Updated from 51 to 57 18 x 18 multiplier: Updated from 102 to 114 Updated Number of Multipliers in Cyclone V Devices table for Cyclone V GX G3 devices. Variableprecision DSP Block: Updated from 51 to 57 9 x 9 Multiplier: Updated from 102 to 114 Updated Number of Multipliers in Cyclone V Devices table for Cyclone V GX G3 devices. Variableprecision DSP Block: Updated from 51 to 57 18 x 18 Multiplier: Updated from 102 to 114 Updated Rumory Capacity and Distribution in Cyclone V Devices table for Cyclone V GX G3 devices. M10K RAM bit (Kb): Updated from 1.190 to 1.350 MLAB Block: Updated from 159 to 181 Total RAM bit (Kb): Updated from 159 to 181
October 2014	2014.10.06	Added a footnote to the "Transceiver PCS Features for Cyclone V Devices"
		table to show that PCIe Gen2 is supported for Cyclone V GT and ST devices. continued



Cyclone V SE and SX devices. December 2013 2013.12.26 Corrected single or dual-core ARM Cortex-A9 MPCore processor-up to 925 Mitz from 800 Mitz. Removed "Preliminary" texts from Ordering Code figures, Maximum Resources, Package Plan and I/O Vertical Migration tables. Removed the note "The number of GPIOs does not include transceiver I/Os. In the Quartus II software, the number of user I/Os includes transceiver I/Os. In the Maximum Resources Counts table for Cyclone V E and SE. Added leaded package options. Removed the note "The number of PLLs includes guerant. Updated Timbedded Hard IPs for Cyclone V GT devices to indicate Maximum 2 hard PCIe and 2 hard memory controllers. Addeel deaded package options. Removed the note "The number of PLLs includes gueran-purpose fractional PLLs and transceiver fractional PLLs." for all PLLs in the Maximum Resource Counts table. Corrected max LVDS counts for transmitter and receiver for Cyclone V E A5 device from 34 to 50. Corrected variable-precision DSP block, 27 x 27 multiplier, 18 x 18 multiplier adder summed with 36 bit input for Cyclone V SE devices from 116 to 150. Corrected VAS and VAS as multiplier adder summed with 36 bit input for Cyclone V SE A2 and A4 as well as SX C2 and C4 devices from 35 to 32. Corrected VDS transmitter for Cyclone V SE A2 and A4 as well as SX C2 and C4 devices from 35 to 32. Corrected VAS from 35 to 32. Corrected VADI is supported through the soft PCS in the PCS features for Cyclone V SE A2 and A4 as well as SX C2 and C4 devices from 35 to 32. Corrected VADI is supporten	Date	Version	Changes
MHz from 800 MHz. Removed "Preliminary" texts from Ordering Code figures, Maximum Resources, Package Plan and I/O Vertical Migration tables. Removed the note "The number of GPI05 does not include transceiver I/Os. In the Quartus II software, the number of user /Os includes transceiver I/Os. The GPI05 in the Maximum Resource Counts table for Cyclone V E and SE. • Added limk to Altera Product Selector for each device variant. • Updated Embedded Hard IPs for Cyclone V GT devices to indicate Maximum 2 hard PCI2 and 2 hard memory controllers. • Added leaded package options. • Removed the note. "The number of PLLs includes general-purpose fractional PLLs and transceiver fractional PLLs." for all PLLs in the Maximum Resource Counts table. • Corrected max LVDS counts for transmitter and receiver for Cyclone V E AS device from 14 to 120. • Corrected max LVDS counts for transmitter and receiver for Cyclone V E AS devices from 31 to 120. • Corrected 18 x 18 multiplier of Cyclone V SE devices from 116 to 168. • Corrected 1VDS transmitter for Cyclone V SE A2 and A4 as well as SX C2 and C4 devices from 31 to 32. • Corrected 1VDS reavers for Cyclone V SE A2 and A4 as well as SX C2 and C4 devices from 31 to 32. • Corrected 1VDS reavers from May Cycle SE A3 and A4 as well as SX C2 and C4 devices from 31 to 32. • Corrected AVLDI is supported through the soft PCS in the PCS features for Cyclone V. • Added the DDR3 SDRAM for the maximum frequency's soft controller and the minimum frequency from 300 to 303 for vollege 1.35V.	July 2014	2014.07.07	Updated the I/O vertical migration figure to clarify the migration capability of Cyclone V SE and SX devices.
 Corrected 18 x 18 multiplier for Cyclone V SE devices from 116 to 168. Corrected 9 x 9 multiplier for Cyclone V SE devices from 174 to 252. Corrected LVDS transmitter for Cyclone V SE A2 and A4 as well as SX C2 and C4 devices from 31 to 32. Corrected LVDS receiver for Cyclone V SE A2 and A4 as well as SX C2 and C4 devices from 35 to 37. Corrected transceiver speed grade for Cyclone V ST devices ordering code from 4 to 5. Updated the DDR3 SDRAM for the maximum frequency's soft controller and the minimum frequency from 300 to 303 for voltage 1.35V. Added links to Altera's External Memory Spec Estimator tool to the topics listing the external memory interface performance. Corrected XAUI is supported through the soft PCS in the PCS features for Cyclone V. Added links to the known document issues in the Knowledge Base. Moved all links to the Related Information section of respective topics for easy reference. Corrected the Supporting Feature in Table 1 of Increased bandwidth capacity to '6.144 Gbps'. Updated Description in Table 2 of Low-power high-speed serial interface to '6.144 Gbps'. Updated Description in Table 3 of Cyclone V GT to '6.144 Gbps'. Updated LVDS in the Maximum Resource Counts tables to include Transmitter and Receiver values. Updated LVDS in the Maximum Resource Counts tables to include Transmitter and Receiver values. Updated He package plan with M383 for the Cyclone V E device. Removed the M301 and M383 packages from the Cyclone V GX C4 device Updated the GPI0 count to '129' for the M301 package of the Cyclone V 	December 2013	2013.12.26	 Corrected single or dual-core ARM Cortex-A9 MPCore processor-up to 925 MHz from 800 MHz. Removed "Preliminary" texts from Ordering Code figures, Maximum Resources, Package Plan and I/O Vertical Migration tables. Removed the note "The number of GPIOs does not include transceiver I/Os. In the Quartus II software, the number of user I/Os includes transceiver I/Os." for GPIOs in the Maximum Resource Counts table for Cyclone V E and SE. Added link to Altera Product Selector for each device variant. Updated Embedded Hard IPs for Cyclone V GT devices to indicate Maximum 2 hard PCIe and 2 hard memory controllers. Added leaded package options. Removed the note "The number of PLLs includes general-purpose fractional PLLs and transceiver fractional PLLs." for all PLLs in the Maximum Resource Counts table. Corrected max LVDS counts for transmitter and receiver for Cyclone V E A9 device from 140 to 120. Corrected variable-precision DSP block, 27 x 27 multiplier, 18 x 18 multiplier adder mode and 18 x 18 multiplier adder summed with 36 bit
 May 2013 2013.05.06 Added link to the known document issues in the Knowledge Base. Moved all links to the Related Information section of respective topics for easy reference. Corrected the title to the PCIe hard IP topic. Cyclone V devices support only PCIe Gen1 and Gen2. Updated Supporting Feature in Table 1 of Increased bandwidth capacity to '6.144 Gbps'. Updated Description in Table 2 of Low-power high-speed serial interface to '6.144 Gbps'. Updated Description in Table 3 of Cyclone V GT to '6.144 Gbps'. Updated the M386 package to M383 for Figure 1, Figure 2 and Figure 3. Updated LVDS in the Maximum Resource Counts tables to include Transmitter and Receiver values. Updated the m301 and M383 packages from the Cyclone V GX C4 device Updated the GPIO count to '129' for the M301 package of the Cyclone V 			 Corrected 18 x 18 multiplier for Cyclone V SE devices from 116 to 168. Corrected 9 x 9 multiplier for Cyclone V SE devices from 174 to 252. Corrected LVDS transmitter for Cyclone V SE A2 and A4 as well as SX C2 and C4 devices from 31 to 32. Corrected LVDS receiver for Cyclone V SE A2 and A4 as well as SX C2 and C4 devices from 35 to 37. Corrected transceiver speed grade for Cyclone V ST devices ordering code from 4 to 5. Updated the DDR3 SDRAM for the maximum frequency's soft controller and the minimum frequency from 300 to 303 for voltage 1.35V. Added links to Altera's External Memory Spec Estimator tool to the topics listing the external memory interface performance. Corrected XAUI is supported through the soft PCS in the PCS features for Cyclone V.
Updated 5 Gbps to '6.144 Gbps' forCyclone V GT device.	May 2013	2013.05.06	 Added link to the known document issues in the Knowledge Base. Moved all links to the Related Information section of respective topics for easy reference. Corrected the title to the PCIe hard IP topic. Cyclone V devices support only PCIe Gen1 and Gen2. Updated Supporting Feature in Table 1 of Increased bandwidth capacity to '6.144 Gbps'. Updated Description in Table 2 of Low-power high-speed serial interface to '6.144 Gbps'. Updated Description in Table 3 of Cyclone V GT to '6.144 Gbps'. Updated the M386 package to M383 for Figure 1, Figure 2 and Figure 3. Updated Figure 2 and Figure 3 for Transceiver Count by adding 'F : 4'. Updated LVDS in the Maximum Resource Counts tables to include Transmitter and Receiver values. Updated the M301 and M383 packages from the Cyclone V GX C4 device. Updated the GPIO count to '129' for the M301 package of the Cyclone V GX C5 device.



aid A6. Updated Memory (Kb) for Maximum Resource Counts for Cyclone V SE A and A6, SX C4 and C6, ST D6 devices. Updated PGA PLL for Maximum Resource Counts for Cyclone V SE A2, S (2, devices. Removed '36 x 36' from the Variable-Precision DSP Block. Updated HPG PLL for Maximum Resource Counts for Cyclone V SE A4, SC (2, devices. Not and ST devices. Updated HPS I/O counts for Cyclone V SX C4 device. Updated HPS I/O counts for Cyclone V SX C4 device. Updated HPS I/O counts for Cyclone V SX C4 device. Updated HPS I/O counts for Cyclone V SX C4 device. Updated Memory Capacity and Distribution table for Cyclone SE A4 and A6, SX C4 and C6, ST D6 devices. Removed 'Gounter reconfiguration' from the PLL Features. Updated Low-Power Serial Transceivers by replacing 5 Gbps with 6.144 Gbps. Removed 'Distributed Memory' symbol. Updated the Capability in Table 23 of Dackplane support to '6.144 Gbps'. Updated the Data Rates (Gbps) in Table 23 of CPRI 4.1 to '6.144 Gbps'. Updated the partial reconfiguration is an advanced feature. Contact Atte for support of the feature. Oteps: 10.444 Gbps'. December 2012 2012.12.28 Updated the option tors for the MBGA packages. Updated the prix ours for the MBGA packages. Updated the OFIO counts for the U484 packages of the Cyclone V E A9, C (9, and GT) devices. November 2012 2012.11.19 Added new MBGA packages and additional U484 packages for Cyclone V GA, and GT.	Date	Version	Changes
and A6, SX C4 and C6, ST D6 devices.Updated PGA PLL for Maximum Resource Counts for Cyclone V SE A2, SC (2, devices).Removed '26 x 36' from the Variable-Precision DSP Block.Updated Variable-precision DSP Blocks and 18 x 18 Multiplier for Maximum Resource Counts for Cyclone V SX C4 device.Updated Table 17 for Cyclone V SX C4 device.Updated Table 17 for Cyclone V SX C4 device.Updated Enbedded Memory Capacity and Distribution table.Updated Enbedded Memory Capacity and Distribution table for Cyclone V SK C4 device.Updated Low-Power Serial Transceivers by replacing 5 Gbps with 6.144 Gbps.Removed 'Counter reconfiguration' from the PLL Features.Updated Low-Power Serial Transceivers by replacing 5 Gbps.Updated the Capability in Table 22 of Ring oscillator transmit PLs with 6.144 Gbps.Updated the Data Rates (Gbps) in Table 23 of 3 Gbps and 6 Gbps Basic 1 '6.144 Gbps'.Updated the Data Rates (Gbps) in Table 23 of 3 Gbps and 6 Gbps Basic 1 '6.144 Gbps'.Updated the Data Rates (Gbps) in Table 23 of CRI 4.1 to '6.144 Gbps'.Updated the Data Rates (Gbps) in Table 23 of CRI 4.1 to '6.144 Gbps'.Updated the GPIO counts for the MBGA packages.Updated the GPIO counts for the VBA package of the Cyclone V E A9, C C9, and GT D9 devices.Updated the GPIO counts for the VBA package of the Cyclone V E A9, C C9, and GT D9 devices.Updated the Wertical migration table for vertical migration of the U484 package.Updated the WBGA packages and additional U484 packages for Cyclone V GX and GT.Added ordering code for five-transceiver devices for Cyclone V GX and CFI.Updated the Vertical migration table to add MBGA packages.Adde			and A6.
C2, devices. • Removed '36 x 36' from the Variable-Precision DSP Block. Updated Variable-precision DSP Blocks and 18 x 18 Multiplier for Maximum Resource Counts for Cyclone V SX C4 device. • Updated the HPS I/O counts for Cyclone V SX C4 device. Updated Table 17 for Cyclone V SX C4 device. • Updated Table 17 for Cyclone V SX C4 device. Updated Table 17 for Cyclone V SX C4 device. • Updated Table 17 for Cyclone V SX C4 device. • Updated Low-Power Serial Transceivers by replacing 5 Gbps with 6.144 Gbps. • Removed 'Ounter reconfiguration' from the PLL Features. • Updated Low-Power Serial Transceivers by replacing 5 Gbps soluth 6.144 Gbps. • Updated Capability in Table 22 of Backplane support to '6.144 Gbps'. • Updated the Capability in Table 23 of CPR 14.1 to '6.144 Gbps'. • Updated the PCS Support in Table 23 of CPR 14.1 to '6.144 Gbps'. • Updated the GPS • Updated the Gps'. • Updated the Gps'. • Updated the Gps'. • Updated the Gps'. • Updated the Gps'. • Updated the Gps'. • Updated the Gps'. • Updated the Gps'. • Updated the Gps'. • Updated the Gps'. • Updated the GPIO counts for the MBGA packages. • Updated the GPIO counts for the U484 package of the Cyclone V E A9, G S, and GT O9 devices. • Updated the GPIO counts for the U484 packages for Cyclone V E A9, G C, and GT O9 devices. • Updated the wrtical migration table for vertical migration of th			
Image: Section DSP Blocks and 18 x 18 Multiplier for Maximum Resource Counts for Cyclone V SX C4 device. Updated the HPS I/O counts for Cyclone V SX C4 device. Updated Table 17 for Cyclone V SX C4 device. Updated Low-Power Serial Transceivers by replacing 5 Gbps with 6.144 Gbps. Removed 'Doisributed Memory' symbol. Removed 'Distributed Memory' symbol. Removed 'Distributed Memory' symbol. Updated the Capability in Table 22 of Ring oscillator transmit PLLs with 6.144 Gbps. Updated the Capability in Table 23 of CPR 14.1 to '6.144 Gbps'. Updated the DCS Support in Table 23 of CPR 14.1 to '6.144 Gbps'. Updated the DCS Support of the feature. Contact Alte for Support of the feature. Updated the OPCS ontor for the MBGA packages. Updated the CPIO and transceiver counts for the MBGA packages. Updated the CPIO and transceiver counts for the MBGA packages. Updated the GPIO and transceiver counts for the MBGA packages. Updated the Vertical migration table for vertical migration of the U484 packages. Updated the Vertical migration table for vertical migration of the U484 packages. Updated the Vertical migration table for Vertical S2 bits depth.November 20122012.11.19Added new MBGA packages and additional U484 packages for Cyclone V GT and S Updated the vertical migration table to add MBGA packages. Updated the Vertical migration table to add MBGA packag			Updated FPGA PLL for Maximum Resource Counts for Cyclone V SE A2, SX C2, devices.
Maximum Resource Counts for Cyclone V SE, SX, and ST device.Updated He HPS I/O counts for Cyclone V SE, SX, and ST devices.Updated Table 17 for Cyclone V SX C4 device.Updated Embedded Memory Capacity and Distribution table for CycloneSE A4 and A6, SX C4 and C6, ST D6 devices.Removed 'Counter reconfiguration' from the PLL Features.Updated Low-Power Serial Transceivers by replacing 5 Gbps with6.144 Gbps.Updated Capability in Table 22 of Backplane support to '6.144 Gbps'.Updated the Capability in Table 22 of Backplane support to '6.144 Gbps'.Updated the Data Rates (Gbps) in Table 23 from 5 Gbps to '6 Gbps'.Updated the Data Rates (Gbps) in Table 23 of 3 Gbps and 6 Gbps Basic 1'6.144 Gbps'.Updated the Data Rates (Gbps) in Table 23 of CPRI 4.1 to '6.144 Gbps'.Updated the Data Rates (Gbps) in Table 23 of CPRI 4.1 to '6.144 Gbps'.Updated the Data Rates (Gbps) in Table 23 of CPRI 4.1 to '6.144 Gbps'.Updated the OPIO counts for the MBGA packages.Updated the GPIO and transceiver counts for the MBGA packages.Updated the GPIO and transceiver counts for the U484 package of the Cyclone V E A9, CC9, and GT D9 devices.Updated the MLAB supported programmable widths at 32 bits depth.November 20122012.11.19Added ordering code for five-transceiver devices for Cyclone V GT and SUpdated the overtical migration table to add MBGA packages.Updated the outral migration table to add MBGA packages.Updated the outral migration table to add MBGA packages.Updated the outral migration table to add MBGA packages.Added ordering code for five-transceiver devices			• Removed '36 x 36' from the Variable-Precision DSP Block.
• Updated Figure 7 which shows the I/O vertical migration table. • Updated Table 17 for Cyclone V SX C4 device. • Updated Embedded Memory Capacity and Distribution table for Cyclone SE A4 and A6, SX C4 and C6, ST D6 devices. • Removed 'Counter reconfiguration' from the PLL Features. • Updated Low-Power Serial Transceivers by replacing 5 Gbps with 6.144 Gbps. • Updated the Capability in Table 22 of Backplane support to '6.144 Gbps'. • Updated the Capability in Table 22 of Backplane support to '6.144 Gbps'. • Updated the Data Rates (Gbps) in Table 23 of 3 Gbps and 6 Gbps Basic to '6.144 Gbps'. • Updated the Data Rates (Gbps) in Table 23 of CPRI 4.1 to '6.144 Gbps'. • Updated the Data Rates (Gbps) in Table 23 of CPRI 4.1 to '6.144 Gbps'. • Updated the Data Rates (Gbps) in Table 23 of CPRI 4.1 to '6.144 Gbps'. • Updated the Data Rates (Gbps) in Table 23 of CPRI 4.1 to '6.144 Gbps'. • Updated the OPIO counts for the MBGA packages. • Updated the GPIO and transceiver counts for the MBGA packages. • Updated the Vertical migration table for vertical migration of the U484 packages. • Updated the wertical migration table for vertical migration of the U484 packages. • Updated the WIGA packages and additional			
Image: Section of the section of th			• Updated the HPS I/O counts for Cyclone V SE, SX, and ST devices.
Updated Embedded Memory Capacity and Distribution table for Cyclone SE A4 and A6, SX C4 and C6, ST D6 devices.Removed 'Counter reconfiguration' from the PLL Features.Updated Low-Power Serial Transceivers by replacing 5 Gbps with 6.144 Gbps.Removed 'Distributed Memory' symbol.Updated Capability in Table 22 of Backplane support to '6.144 Gbps'.Updated Capability in Table 22 of Bring oscillator transmit PLLs with 6.144 Gbps'.Updated the DCS Support in Table 23 for 5 Gbps to '6 Gbps'.Updated the Data Rates (Gbps) in Table 23 of 3 Gbps and 6 Gbps Basis t '6.144 Gbps'.Updated the Data Rates (Gbps) in Table 23 of CPRI 4.1 to '6.144 Gbps'.Updated the Data Rates (Gbps) in Table 23 of CPRI 4.1 to '6.144 Gbps'.Updated the Data Rates (Gbps) in Table 23 of CPRI 4.1 to '6.144 Gbps'.Updated the QPIO counts for the MBGA packages.Updated the QPIO counts for the U484 package of the Cyclone V E A9, C C9, and GT D9 devices.Updated the QPIO counts for the U484 package of the Cyclone V E A9, C C9, and GT D9 devices.November 20122012.11.19Added new MGA packages and additional U484 packages for Cyclone V GX, and GT.Added ordering code for five-transceiver devices for Cyclone V GT and S Updated the vertical migration table to add MBGA packages.Added information on maximum transceiver channel usage restrictions for PCI Gen2 and CPRI 4 4.9152 Gbps transmit jitter compliance.November 20122.1Added support for PCIE Gen2 x4 lane configuration (PCIe-compatible)June 20122.1Added support for PCIE Gen2 x4 lane configuration (PCIe-compatible)June 20122.0			• Updated Figure 7 which shows the I/O vertical migration table.
SE A4 and A6, SX C4 and C6, ST D6 devices.Removed 'Counter reconfiguration' from the PLL Features.Updated Low-Power Serial Transceivers by replacing 5 Gbps with 6.144 Gbps.Updated Low-Power 20isributed Memory' symbol.Updated the Capability in Table 22 of Backplane support to '6.144 Gbps'.Updated the Capability in Table 22 of Ring oscillator transmit PLLs with 6.144 Gbps.Updated the PCS Support in Table 23 for 0 Gbps to '6 Gbps'.Updated the Data Rates (Gbps) in Table 23 of 2 GPRI 4.1 to '6.144 Gbps'.Updated the Data Rates (Gbps) in Table 23 of CPRI 4.1 to '6.144 Gbps'.Updated the Data Rates (Gbps) in Table 23 of CPRI 4.1 to '6.144 Gbps'.Updated the Data Rates (Gbps) in Table 23 of CPRI 4.1 to '6.144 Gbps'.Clarified that partial reconfiguration is an advanced feature. Contact Alte for support of the feature.December 20122012.12.28Updated the GPIO counts for the MBGA packages.Updated the GPIO counts for the U484 package of the Cyclone V E A9, C C9, and GT D9 devices.Updated the wertical migration table for vertical migration of the U484 packages.Updated the WLAB supported programmable widths at 32 bits depth.November 20122012.11.19Added new MBGA packages and additional U484 packages for Cyclone V GX, and GT.Added information on maximum transceiver channel usage restrictions f PCI Gen2 and CPRI 4t 4.9152 Gbps transmit jitter compliance.Added information on maximum transceiver channel usage restrictions f PCI Gen2 and CPRI 4t 4.9152 Gbps transmit jitter compliance.Added information on maximum transceiver channel usage restrictions f PCI Gen2 and CPRI 4t 4.9152 Gbps transmit ji			Updated Table 17 for Cyclone V SX C4 device.
•Updated Low-Power Serial Transceivers by replacing 5 Gbps with 6.144 Gbps.•Removed "Distributed Memory' symbol.•Updated the Capability in Table 22 of Backplane support to '6.144 Gbps'.•Updated Capability in Table 22 of Backplane support to '6.144 Gbps'.•Updated the CGS Support in Table 23 form 5 Gbps to '6 Gbps'.•Updated the PCS Support in Table 23 form 5 Gbps to '6 Gbps'.•Updated the Data Rates (Gbps) in Table 23 of 3 Gbps and 6 Gbps Basic 1 '6.144 Gbps'.•Updated the Data Rates (Gbps) in Table 23 of CPRI 4.1 to '6.144 Gbps'.•Updated the PCI and ratical reconfiguration is an advanced feature. Contact Alter for support of the feature.December 20122012.12.28•Updated the GPIO counts for the MBGA packages.•Updated the GPIO counts for the U484 package of the Cyclone V E A9, CC (C9, and GT D9 devices.•Updated the MLAB supported programmable widths at 32 bits depth.November 20122012.11.19•Added ordering code for five-transceiver devices for Cyclone V GT and S Updated the vertical migration table to add MBGA packages.•Updated Cyclone V ST speed grade information.•Added ordering code for five-transceiver devices for Cyclone V GT and S · Updated the vertical migration and information.•Added ordering code for five-transceiver channel usage restrictions for PCI Gen2 and CPRI at 4.9152 Gbps transmit jitter compliance.•Added order ing code for five-transceiver devices for Cyclone V GT and S · Updated the vertical migration on maximum transceiver controller.•Removed			Updated Embedded Memory Capacity and Distribution table for Cyclone V SE A4 and A6, SX C4 and C6, ST D6 devices.
6.144 Gbps. Removed 'Distributed Memory' symbol. Updated the Capability in Table 22 of Backplane support to '6.144 Gbps'. Updated the Capability in Table 23 from 5 Gbps to '6 Gbps'. Updated the PCS Support in Table 23 of 3 Gbps and 6 Gbps Basic to '6.144 Gbps'. Updated the Data Rates (Gbps) in Table 23 of 2 GPRI 4.1 to '6.144 Gbps'. Updated the Data Rates (Gbps) in Table 23 of CPRI 4.1 to '6.144 Gbps'. Updated the Data Rates (Gbps) in Table 23 of CPRI 4.1 to '6.144 Gbps'. Updated the Data Rates (Gbps) in Table 23 of CPRI 4.1 to '6.144 Gbps'. Clarified that partial reconfiguration is an advanced feature. Contact Alte for support of the feature. December 2012 2012.12.28 Updated the GPIO and transceiver counts for the MBGA packages. Updated the GPIO and transceiver counts for the U484 package of the Cyclone V E A9, C C, and GT D9 devices. Updated the MLB supported programmable widths at 32 bits depth. November 2012 2012.11.19 Added new MBGA packages and additional U484 packages for Cyclone V GX, and GT. Added ordering code for five-transceiver devices for Cyclone V GT and S Updated the vertical migration table to add MBGA packages. Added ordering code for five-transceiver channel usage restrictions for PCI Gen2 and CPRI at 4.9152 Gbps transmit jitter compliance. Added ordering code for five-transceiver			Removed 'Counter reconfiguration' from the PLL Features.
•Updated the Capability in Table 22 of Backplane support to '6.144 Gbps'.•Updated Capability in Table 22 of Ring oscillator transmit PLLs with 6.144 Gbps.•Updated the PCS Support in Table 23 from 5 Gbps to '6 Gbps'.•Updated the Data Rates (Gbps) in Table 23 of 3 Gbps and 6 Gbps Basic to '6.144 Gbps'.•Updated the Data Rates (Gbps) in Table 23 of CPRI 4.1 to '6.144 Gbps'.•Updated the Data Rates (Gbps) in Table 23 of CPRI 4.1 to '6.144 Gbps'.•Clarified that partial reconfiguration is an advanced feature. Contact Alte for support of the feature.December 20122012.12.28Updated the GPIO counts for the MBGA packages. 			
Updated Capability in Table 22 of Ring oscillator transmit PLLs with 6.144 Gbps.Updated the PCS Support in Table 23 from 5 Gbps to '6 Gbps'.Updated the PCS Support in Table 23 of 3 Gbps and 6 Gbps Basic t '6.144 Gbps'.Updated the Data Rates (Gbps) in Table 23 of CPRI 4.1 to '6.144 Gbps'.Updated the Data Rates (Gbps) in Table 23 of CPRI 4.1 to '6.144 Gbps'.December 20122012.12.28Updated the pin counts for the MBGA packages.Updated the GPIO and transceiver counts for the MBGA packages.Updated the CPI Counts for the U484 package of the Cyclone V E A9, C C9, and GT D9 devices.Updated the CPIO counts for the U484 package of the Cyclone V E A9, C C9, and GT D9 devices.Vupdated the MLAB supported programmable widths at 32 bits depth.November 20122012.11.19Added new MBGA packages and additional U484 packages for Cyclone V GX, and GT.Added ordering code for five-transceiver devices for Cyclone V GT and S Updated the vertical migration table to add MBGA packages.Added performance information for HPS memory controller.Removed DDR3U support.Updated Cryclone V ST speed grade information.Added information on maximum transceiver channel usage restrictions fo PCI Gen2 and CPRI at 4.9152 Gbps transmit jitter compliance.July 20122.1Added support for PCIE Gen2 x4 lane configuration (PCIe-compatible)June 20122.0Restructured the document.Added the "Embedded Memory Capacity" and "Embedded Memory Configurations" sections.Added Table 1, Table 3, Table 16, Table 19, and Table 20.			Removed 'Distributed Memory' symbol.
6.144 Gbps. • Updated the DCS Support in Table 23 from 5 Gbps to '6 Gbps'. • Updated the Data Rates (Gbps) in Table 23 of 3 Gbps and 6 Gbps Basic t '6.144 Gbps'. • Updated the Data Rates (Gbps) in Table 23 of CPRI 4.1 to '6.144 Gbps'. • Updated the Data Rates (Gbps) in Table 23 of CPRI 4.1 to '6.144 Gbps'. • Updated the partial reconfiguration is an advanced feature. Contact Alter for support of the feature. December 2012 2012.12.28 • Updated the GPIO and transceiver counts for the MBGA packages. • Updated the Vertical migration table for vertical migration of the U484 package of the Cyclone V E A9, C C9, and GT D9 devices. • Updated the Vertical migration table for vertical migration of the U484 packages. • Updated the Vertical migration table or vertical migration of the U484 packages for Cyclone V GX, and GT. November 2012 2012.11.19 • Added new MBGA packages and additional U484 packages for Cyclone V GX, and GT. • Updated the vertical migration table to add MBGA packages. • Added performance information for HPS memory controller. • Removed DDR3U support. • Updated Cyclone V ST speed grade information. • Added note on the differences between GPIO reported in Overview with User I/O numbers shown in the Quartus II software. • Updated template. July 2012 2.1 </td <td></td> <td></td> <td>• Updated the Capability in Table 22 of Backplane support to '6.144 Gbps'.</td>			• Updated the Capability in Table 22 of Backplane support to '6.144 Gbps'.
 Updated the Data Rates (Gbps) in Table 23 of 3 Gbps and 6 Gbps Basic to (5.144 Gbps'). Updated the Data Rates (Gbps) in Table 23 of CPRI 4.1 to '6.144 Gbps'. Clarified that partial reconfiguration is an advanced feature. Contact Alter for support of the feature. December 2012 2012.12.28 Updated the GPI0 and transceiver counts for the MBGA packages. Updated the GPI0 counts for the U484 package of the Cyclone V E A9, GC9, and GT D9 devices. Updated the GPI0 counts for the U484 package of the Updated the Updated the Vertical migration table for vertical migration of the U484 packages. Updated the MLAB supported programmable widths at 32 bits depth. November 2012 2012.11.19 Added new MBGA packages and additional U484 packages for Cyclone V GX, and GT. Added opering code for five-transceiver devices for Cyclone V GT and S Updated the vertical migration table to add MBGA packages. Added operformance information for HPS memory controller. Removed DDR3U support. Updated the or the differences between GPI0 reported in Overview with User I/O numbers shown in the Quartus II software. Updated template. July 2012 Added support for PCIE Gen2 x4 lane configuration (PCIe-compatible) June 2012 Restructured the document. Added the "Embedded Memory Capacity" and "Embedded Memory Configurations" sections. Added Table 1, Table 3, Table 16, Table 19, and Table 20. 			
'6.144 Gbps'.Updated the Data Rates (Gbps) in Table 23 of CPRI 4.1 to '6.144 Gbps'.Clarified that partial reconfiguration is an advanced feature. Contact Alter for support of the feature.December 20122012.12.28Updated the GPIO and transceiver counts for the MBGA packages.Updated the GPIO counts for the U484 package of the Cyclone V E A9, GC 9, and GT D9 devices.Updated the vertical migration table for vertical migration of the U484 packages.November 20122012.11.19Added new MBGA packages and additional U484 packages for Cyclone V GX, and GT.Added ordering code for five-transceiver devices for Cyclone V GT and S Updated the vertical migration table to add MBGA packages.November 20122012.11.19Added ordering code for five-transceiver devices for Cyclone V GT and S Updated the vertical migration table to add MBGA packages.Added ordering code for five-transceiver channel usage restrictions for PCI Gen2 and CPRI at 4.9152 Gbps transmit jitter compliance.Added onte on the differences between GPIO reported in Overview with User I/O numbers shown in the Quartus II software.July 20122.1Added support for PCIE Gen2 x4 lane configuration (PCIe-compatible)June 20122.0Restructured the document. Added the "Embedded Memory Configurations" sections. Added Table 1, Table 3, Table 16, Table 19, and Table 20.			Updated the PCS Support in Table 23 from 5 Gbps to '6 Gbps'.
Clarified that partial reconfiguration is an advanced feature. Contact Alter for support of the feature.December 20122012.12.28Updated the pin counts for the MBGA packages. Updated the GPIO counts for the U484 package of the Cyclone V E A9, C C9, and GT D9 devices. Updated the vertical migration table for vertical migration of the U484 packages. Updated the MLAB supported programmable widths at 32 bits depth.November 20122012.11.19Added new MBGA packages and additional U484 packages for Cyclone V GX, and GT. Added ordering code for five-transceiver devices for Cyclone V GT and S Updated the vertical migration table to add MBGA packages. Added performance information for HPS memory controller. Removed DDR3U support. Updated the vertical and update tables for Cyclone V ST speed grade information. Added information on maximum transceiver channel usage restrictions for PCI Gen2 and CPR 14 4.9152 Gbps transmit jitter compliance. Added template.July 20122.1Added support for PCIE Gen2 x4 lane configuration (PCIe-compatible)June 20122.0Restructured the document. Added table 1, Table 3, Table 16, Table 19, and Table 20.			
for support of the feature.December 20122012.12.28Updated the pin counts for the MBGA packages. Updated the GPIO and transceiver counts for the MBGA packages. Updated the GPIO counts for the U484 package of the Cyclone V E A9, C C9, and GT D9 devices. Updated the vertical migration table for vertical migration of the U484 packages. Updated the MLAB supported programmable widths at 32 bits depth.November 20122012.11.19• Added new MBGA packages and additional U484 packages for Cyclone V GX, and GT. • Added ordering code for five-transceiver devices for Cyclone V GT and S* Updated the vertical migration table to add MBGA packages. • Added performance information for HPS memory controller. • Removed DDR3U support. • Updated information on maximum transceiver channel usage restrictions for PCI Gen2 and CPRI at 4.9152 Gbps transmit jitter compliance. • Added onte on the differences between GPIO reported in Overview with User I/O numbers shown in the Quartus II software. • Updated template.July 20122.1Added support for PCIE Gen2 x4 lane configuration (PCIe-compatible)June 20122.0• Restructured the document. • Added Table 1, Table 3, Table 16, Table 19, and Table 20.			• Updated the Data Rates (Gbps) in Table 23 of CPRI 4.1 to '6.144 Gbps'.
• Updated the GPIO and transceiver counts for the MBGA packages.• Updated the GPIO counts for the U484 package of the Cyclone V E A9, G C9, and GT D9 devices.• Updated the vertical migration table for vertical migration of the U484 packages.• Updated the vertical migration table for vertical migration of the U484 packages.• Updated the vertical migration table for vertical migration of the U484 packages.• Updated the MLAB supported programmable widths at 32 bits depth.November 20122012.11.19• Added new MBGA packages and additional U484 packages for Cyclone V GX, and GT.• Added ordering code for five-transceiver devices for Cyclone V GT and S • Updated the vertical migration table to add MBGA packages.• Added performance information for HPS memory controller.• Removed DDR3U support.• Updated Cyclone V ST speed grade information.• Added note on the differences between GPIO reported in Overview with User I/O numbers shown in the Quartus II software.July 20122.1Added support for PCIE Gen2 x4 lane configuration (PCIe-compatible)June 20122.0• Restructured the document.• Added the "Embedded Memory Configurations" sections.• Added Table 1, Table 3, Table 16, Table 19, and Table 20.			 Clarified that partial reconfiguration is an advanced feature. Contact Altera for support of the feature.
Updated the GPIO counts for the U484 package of the Cyclone V E A9, G C9, and GT D9 devices.Updated the vertical migration table for vertical migration of the U484 packages.Updated the MLAB supported programmable widths at 32 bits depth.November 20122012.11.19Added new MBGA packages and additional U484 packages for Cyclone V GX, and GT.Added ordering code for five-transceiver devices for Cyclone V GT and S 	December 2012	2012.12.28	Updated the pin counts for the MBGA packages.
C9, and GT D9 devices.Updated the vertical migration table for vertical migration of the U484 packages.Updated the MLAB supported programmable widths at 32 bits depth.November 20122012.11.19Added new MBGA packages and additional U484 packages for Cyclone V GX, and GT.Added ordering code for five-transceiver devices for Cyclone V GT and S'Updated the vertical migration table to add MBGA packages.Added performance information for HPS memory controller.Removed DDR3U support.Updated Cyclone V ST speed grade information.Added information on maximum transceiver channel usage restrictions for PCI Gen2 and CPRI at 4.9152 Gbps transmit jitter compliance.Added template.July 20122.1Added support for PCIe Gen2 x4 lane configuration (PCIe-compatible)June 20122.0Restructured the document.Added the "Embedded Memory Capacity" and "Embedded Memory Configurations" sections.Added Table 1, Table 3, Table 16, Table 19, and Table 20.			
packages.November 20122012.11.19• Added new MBGA packages and additional U484 packages for Cyclone V GX, and GT. • Added ordering code for five-transceiver devices for Cyclone V GT and S • Updated the vertical migration table to add MBGA packages. • Added performance information for HPS memory controller. • Removed DDR3U support. • Updated Cyclone V ST speed grade information. • Added information on maximum transceiver channel usage restrictions for PCI Gen2 and CPRI at 4.9152 Gbps transmit jitter compliance. • Added note on the differences between GPIO reported in Overview with User I/O numbers shown in the Quartus II software. • Updated template.July 20122.1Added support for PCIe Gen2 x4 lane configuration (PCIe-compatible)June 20122.0• Restructured the document. • Added the "Embedded Memory Capacity" and "Embedded Memory Configurations" sections. • Added Table 1, Table 3, Table 16, Table 19, and Table 20.			C9, and GT D9 devices.
November 20122012.11.19Added new MBGA packages and additional U484 packages for Cyclone V GX, and GT. Added ordering code for five-transceiver devices for Cyclone V GT and S Updated the vertical migration table to add MBGA packages. Added performance information for HPS memory controller. Removed DDR3U support. Updated Cyclone V ST speed grade information. Added information on maximum transceiver channel usage restrictions for PCI Gen2 and CPRI at 4.9152 Gbps transmit jitter compliance.July 20122.1Added support for PCIe Gen2 x4 lane configuration (PCIe-compatible)June 20122.0Restructured the document. Added the "Embedded Memory Configurations" sections. Added Table 1, Table 3, Table 16, Table 19, and Table 20.			
GX, and GT.Added ordering code for five-transceiver devices for Cyclone V GT and SUpdated the vertical migration table to add MBGA packages.Added performance information for HPS memory controller.Removed DDR3U support.Updated Cyclone V ST speed grade information.Added information on maximum transceiver channel usage restrictions for PCI Gen2 and CPRI at 4.9152 Gbps transmit jitter compliance.Added note on the differences between GPIO reported in Overview with User I/O numbers shown in the Quartus II software.July 20122.1Added support for PCIe Gen2 x4 lane configuration (PCIe-compatible)June 20122.0Restructured the document.Added the "Embedded Memory Capacity" and "Embedded Memory Configurations" sections.Added Table 1, Table 3, Table 16, Table 19, and Table 20.			Updated the MLAB supported programmable widths at 32 bits depth.
• Updated the vertical migration table to add MBGA packages.• Added performance information for HPS memory controller.• Removed DDR3U support.• Updated Cyclone V ST speed grade information.• Added information on maximum transceiver channel usage restrictions for PCI Gen2 and CPRI at 4.9152 Gbps transmit jitter compliance.• Added note on the differences between GPIO reported in Overview with User I/O numbers shown in the Quartus II software.• Updated template.July 20122.1June 20122.0• Restructured the document.• Added the "Embedded Memory Capacity" and "Embedded Memory Configurations" sections.• Added Table 1, Table 3, Table 16, Table 19, and Table 20.	November 2012	2012.11.19	 Added new MBGA packages and additional U484 packages for Cyclone V E, GX, and GT.
 Added performance information for HPS memory controller. Removed DDR3U support. Updated Cyclone V ST speed grade information. Added information on maximum transceiver channel usage restrictions for PCI Gen2 and CPRI at 4.9152 Gbps transmit jitter compliance. Added note on the differences between GPIO reported in Overview with User I/O numbers shown in the Quartus II software. Updated template. July 2012 2.1 Added support for PCIe Gen2 x4 lane configuration (PCIe-compatible) June 2012 Restructured the document. Added the "Embedded Memory Capacity" and "Embedded Memory Configurations" sections. Added Table 1, Table 3, Table 16, Table 19, and Table 20. 			• Added ordering code for five-transceiver devices for Cyclone V GT and ST.
 Removed DDR3U support. Updated Cyclone V ST speed grade information. Added information on maximum transceiver channel usage restrictions for PCI Gen2 and CPRI at 4.9152 Gbps transmit jitter compliance. Added note on the differences between GPIO reported in Overview with User I/O numbers shown in the Quartus II software. Updated template. July 2012 2.1 Added support for PCIe Gen2 x4 lane configuration (PCIe-compatible) June 2012 Restructured the document. Added the "Embedded Memory Capacity" and "Embedded Memory Configurations" sections. Added Table 1, Table 3, Table 16, Table 19, and Table 20. 			 Updated the vertical migration table to add MBGA packages.
• Updated Cyclone V ST speed grade information.• Added information on maximum transceiver channel usage restrictions for PCI Gen2 and CPRI at 4.9152 Gbps transmit jitter compliance.• Added note on the differences between GPIO reported in Overview with User I/O numbers shown in the Quartus II software. • Updated template.July 20122.1June 20122.0• Restructured the document. 			Added performance information for HPS memory controller.
 Added information on maximum transceiver channel usage restrictions for PCI Gen2 and CPRI at 4.9152 Gbps transmit jitter compliance. Added note on the differences between GPIO reported in Overview with User I/O numbers shown in the Quartus II software. Updated template. July 2012 2.1 Added support for PCIe Gen2 x4 lane configuration (PCIe-compatible) Intersection and the difference. Restructured the document. Added the "Embedded Memory Capacity" and "Embedded Memory Configurations" sections. Added Table 1, Table 3, Table 16, Table 19, and Table 20. 			
PCI Gen2 and CPRI at 4.9152 Gbps transmit jitter compliance.Added note on the differences between GPIO reported in Overview with User I/O numbers shown in the Quartus II software.July 20122.1Added support for PCIe Gen2 x4 lane configuration (PCIe-compatible)June 20122.0Restructured the document.Added the "Embedded Memory Capacity" and "Embedded Memory Configurations" sections.Added Table 1, Table 3, Table 16, Table 19, and Table 20.			
User I/O numbers shown in the Quartus II software.Updated template.July 20122.1Added support for PCIe Gen2 x4 lane configuration (PCIe-compatible)June 20122.0Restructured the document.Added the "Embedded Memory Capacity" and "Embedded Memory Configurations" sections.Added Table 1, Table 3, Table 16, Table 19, and Table 20.			PCI Gen2 and CPRI at 4.9152 Gbps transmit jitter compliance.
July 2012 2.1 Added support for PCIe Gen2 x4 lane configuration (PCIe-compatible) June 2012 2.0 • Restructured the document. • Added the "Embedded Memory Capacity" and "Embedded Memory Configurations" sections. • Added Table 1, Table 3, Table 16, Table 19, and Table 20.			
June 2012 2.0 • Restructured the document. • Added the "Embedded Memory Capacity" and "Embedded Memory Configurations" sections. • Added Table 1, Table 3, Table 16, Table 19, and Table 20.			•
 Added the "Embedded Memory Capacity" and "Embedded Memory Configurations" sections. Added Table 1, Table 3, Table 16, Table 19, and Table 20. 	July 2012	2.1	Added support for PCIe Gen2 x4 lane configuration (PCIe-compatible)
Configurations" sections.Added Table 1, Table 3, Table 16, Table 19, and Table 20.	June 2012	2.0	
• Added Table 1, Table 3, Table 16, Table 19, and Table 20.			
 Updated Table 2, Table 4, Table 5, Table 6, Table 7, Table 8, Table 9, Table 10, Table 11, Table 12, Table 13, Table 14, Table 17, and Table 18. 			• Updated Table 2, Table 4, Table 5, Table 6, Table 7, Table 8, Table 9, Table



Date	Version	Changes
		 Updated Figure 1, Figure 2, Figure 3, Figure 4, Figure 5, Figure 6, and Figure 10. Updated the "FPGA Configuration and Processor Booting" and "Hardware and Software Development" sections. Text edits throughout the document.
February 2012	1.2	 Updated Table 1–2, Table 1–3, and Table 1–6. Updated "Cyclone V Family Plan" on page 1–4 and "Clock Networks and PLL Clock Sources" on page 1–15. Updated Figure 1–1 and Figure 1–6.
November 2011	1.1	 Updated Table 1–1, Table 1–2, Table 1–3, Table 1–4, Table 1–5, and Table 1–6. Updated Figure 1–4, Figure 1–5, Figure 1–6, Figure 1–7, and Figure 1–8. Updated "System Peripherals" on page 1–18, "HPS-FPGA AXI Bridges" on page 1–19, "HPS SDRAM Controller Subsystem" on page 1–19, "FPGA Configuration and Processor Booting" on page 1–19, and "Hardware and Software Development" on page 1–20. Minor text edits.
October 2011	1.0	Initial release.